

According to Bryce Space & Technology Co., among academic operators, Kyutech is No. 1 in number of small satellites launched



Archive website:http://birds1.birds-project.com/newsletter.html
All back issues are archived at this website.Acknowledgment of support:This newsletter is supported, in part, by
JSPS Core-to-Core Program,
B. Asia-Africa Science Platforms.

ISSN 2433-8818

BIRDS Project Newsletter

Issue No. 65 (23 June 2021)

Edited by: G. Maeda **革新的宇宙利用実証ラボラトリー** Laboratory of Lean Satellite Enterprises and In-Orbit Experiments (La SEINE) Kyushu Institute of Technology (Kyutech) Kitakyushu, Japan







All back issues of this newsletter can be easily downloaded.

Go to here: <u>http://birds1.birds-project.com/newsletter.html</u> and scroll down to the desired issue.

Table of Sections

- 1. UNISEC-Global "MIC 7" registration site is now open
- 2. Nikkei newspaper writes about Takato Mountain, which is near Kyutech
- 3. Kyutech conducted a webinar for UABC to recruit students for SEIC
- 4. BIRDS-3 satellite updates (de-orbit time is approaching)
- 5. Blank
- 6. Report from Paraguay
- 7. Kyushu National Museum
- 8. 3-min. Nihongo video to showcase FSSC (Foreign Student Sports Circle)
- 9. Kyutech and the international CIBER-2 Project
- 10. Self-intro by Jeje Kudakwashe (incoming PNST student from Zimbabwe)
- 11. Australian Space Discovery Centre in Adelaide, Australia
- 12. Report from Zimbabwe: Ground station RF test
- 13. Report from Zimbabwe: Amateur radio licensing course
- 14. ADCS simulator that was built at VNSC
- 15. BIRDS-4: Solar cell attachment training for other projects
- 16. Column #4 by Fatima of El Salvador
- 17. Column #18 from Malaysia
- 18. Olayinka's World -- Column #23 (report from Nigeria)

Continued on the next page



Image credit: <u>https://www.trinigo.com</u>

Maracas Bay is a bay with sandy beach on the island of Trinidad. It is located in the northern section of the island and is the most popular beach in the country due to its beauty and relative ease to visit. It is known as a popular surfing spot with white sandy shores and serene sunset views.

> -- Keenan Chatar (PNST, BIRDS-5 member, Trinidad-Tobago)



BIRDS Project Newsletter – No. 65

Table of Sections (cont'd from the previous page)

- 19. World Space Week for 2021
- 20. Experiencing BIRDS-4 satellite operations
- 21. Japanese Gardens, by Highlighting Japan, monthly news magazine
- 22. GST Column No. 8 ←
- 23. Report from the Philippines
- 24. BIRDS-5: Report from the PINO team
- 25. BIRDS-5: Report about the API
- 26. BIRDS-5: Report on 2U structure (the Japanese satellite)
- 27. BIRDS-5: Deployment switch screening
- 28. BIRDS-5: Official jackets of the project
- 29. BIRDS-5: Lecture about Morocco (by Fahd)
- 30. BIRDS-5: Eid Mubarak from Japan
- 31. BIRDS-5: FSSC Foreign Students Sports Circle

End of Table of Sections



Fatima and Pooja hold the boards they have made -- while wearing special T-shirts

Read the latest news on GST – see "GST Column No. 8" in Section 22.



GST



JSPS provides the airfare funds of <u>BIRDS Int'l Workshops</u> and for <u>Ground Station Workshops</u>.

JSPS Reminder When you publish a paper on a topic related to BIRDS, please include this acknowledgement in the paper: This work was supported by JSPS **Core-to-Core Program, B. Asia-Africa Science Platforms.**



01. UNISEC-Global "MIC 7" registration site is now open

Subject: MIC7 registration site is open! From: Rei Kawashima <kawashima.rei*gmail.com> Date: 2021/05/24

To all concerned parties:

We are pleased to inform you that the MIC7 registration site is open. <u>http://www.spacemic.net/application7.html</u>

Anyone can enter this design contest !



Please encourage potential applicants around you to register because we will send reminders to the registrants. (No need to submit the abstract yet. The deadline is July 7th.)

The final presentation will be held at "Koshiba Hall," the University of Tokyo. It is the same place where the 7th UNISEC-Global Meeting and 6th Mission Idea Contest were held in 2019. Due to the pandemic, it will be organized in a hybrid way. (see next page for photos of 2019)

Please tell the potential applicants to use the materials on the lecture series which would make their work easier. For example, if the applicants want to use the specification of the communication components of the previous deep-space mission with nano/micro satellites, it is available on the presentation slides.

Please feel free to contact the MIC office (CCing) if there is any question. With warm regards, Rei







Winner of ICECUBES category (Costa Rica team)



All MIC-6 finalists are called to the stage

END OF MIC-6 CEREMONY IN 2019

For the full report of <u>7th UNIGLO Meeting</u> and the <u>6th MIC</u> (both at Univ. of Tokyo in 2019) see pages 128-167 in Issue #47 of the BIRDS Project Newsletter.



BIRDS Project Newsletter – No. 65

Page 6 of 146



BERDS

BIRDS Project Newsletter – No. 65

Page 7 of 146



It commands a great view of the Tobata and Wakamatsu area.

Views of (or from) Takato Mountain (124m above sea level)







BIRDS Project Newsletter – No. 65

Page 8 of 146



03. Kyutech conducted a webinar for UABC to recruit students for SEIC



Space Engineering International Course On 28 May 2021 (JST), G. Maeda and Dr Rodrigo Cordova conducted a webinar to recruit students for SEIC. Over 100 students attended this online event. At the right is the promotional poster that UABC created before this event.

A similar webinar was conducted for El Salvador on 15 May 2021.

Buscar



Universidad Autónoma de Baja California Facultad de Ingeniería te invita a:

Programa de Maestrías y Doctorados

Introducción al "Space Engineering International Course (SEIC)" Prof. George Maeda, Kyushu

Institute of Technology (KYUTECH)

Jueves 27 de Mayo 17.30 - 18.30




Desarrollo de CubeSats en KYUTECH: "Diseño, Construcción, Ensamblaje y Operación" Dr. Rodrigo Cordova, Laboratory of Lean Satellite Enterprises and in-Orbit Experiments Kyushu Institute of Technology

Google Meet



Universidad Autónoma de Baja California 🚿



Q

Kyutech

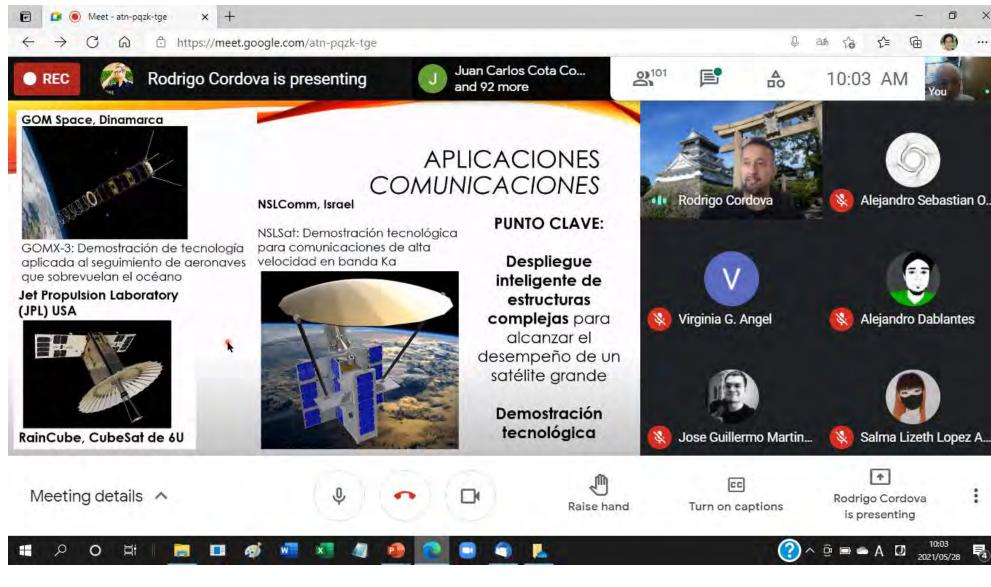


BIRDS Project Newsletter – No. 65

Page 10 of 146

This is a screen shot taken by G Maeda during the presentation of Dr Rodrigo Cordova.

If you would like a webinar conducted for your university, please contact G. Maeda





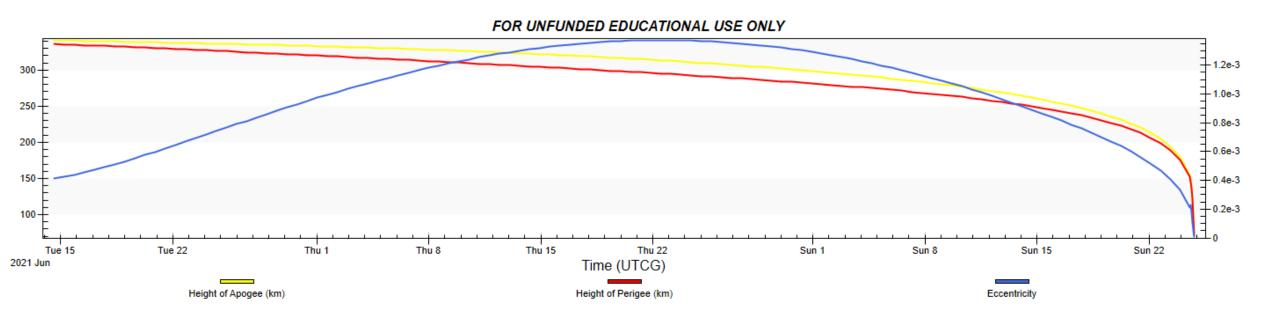
Page 11 of 146

04. BIRDS-3 satellite updates (de-orbit time is approaching)

-- by Pooja Lepcha (BIRDS-3 project manager, Bhutan), 14 June 2021



Systems Tool Kit (STK) is a multi-physics software application from Analytical Graphics that enables engineers and scientists to perform complex analyses of ground, sea, air and space platforms. There are many applications of the software, one of the application is determining the orbital lifetime of the satellites using the Lifetime Tool. The Lifetime tool estimates the amount of time a satellite can be expected to remain in orbit before atmospheric drag and other perturbations cause it to decay. https://help.agi.com/stk/11.0.1/Content/stk/tools-11.htm



The reentry of NepaliSat-1 satellite is estimated to be on 24th August 2021 after completing 1143 orbits.

BIRDS Project Newsletter - No. 65

For the reentry prediction, the following options are required to be specified:

Cd (Drag Coefficient) – For BIRDS-3 satellites, this value is 2



Cr (Solar Radiation Pressure Coefficient) – For BIRDS-3 satellites, since most of the area of the satellite is covered with solar cells, this value is taken as 1 (perfectly absorbing).

Drag Area – For BIRDS-3 satellites, at any instant one side of the satellite expériences the drag therefore this value is taken as **0.01m²**

Area exposed to sun – Similar to drag area, one side of the satellite is taken as the area exposed to the sun (0.01m²)

Mass – Mass of one BIRDS-3 satellite is 1.13kg

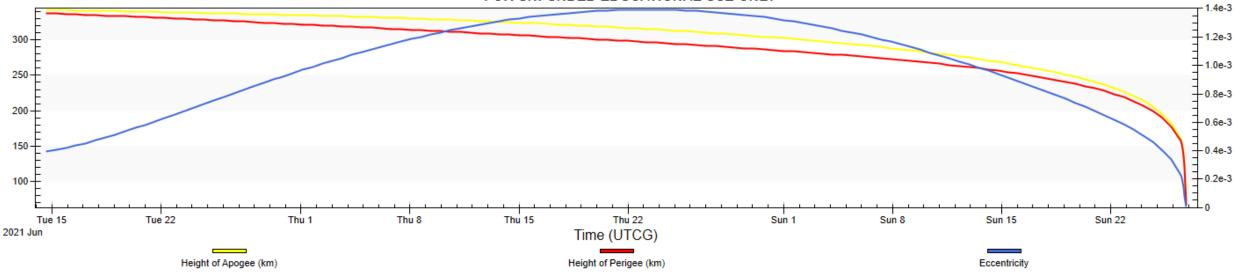
Solar Flux file – A file containing predicted values of solar flux and geomagnetic activity is available from STK

Atmospheric Density Model – **1976 Standard** was chosen because it is based on satellites altitude range from 86km to 1000km.

BIRDS-3 Satellite Updates



FOR UNFUNDED EDUCATIONAL USE ONLY

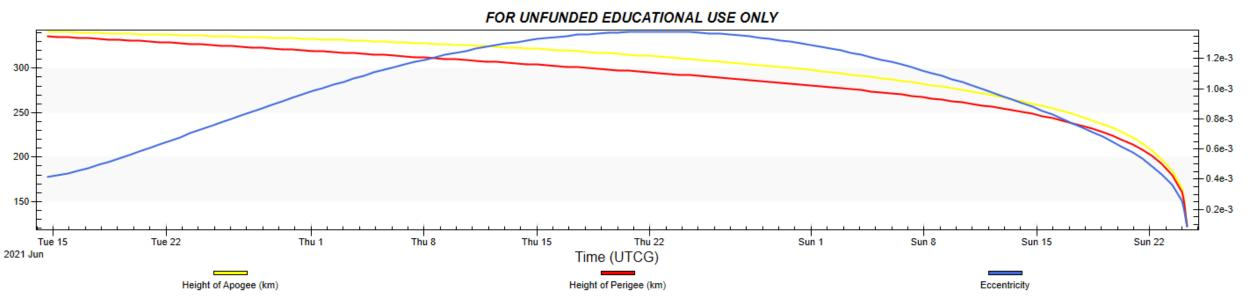


Using the parameters mentioned in the previous page, the lifetime estimation is computed.

The above figure shows the re-entry prediction of **Uguisu** (Japan) satellite. The reentry is estimated to be on 26th August 2021 after completing 1174 orbits.

BIRDS-3 Satellite Updates





Similarly, lifetime prediction was computed for Raavana-1 satellite also.

The above figure shows the re-entry prediction of **Raavana-1** (Sri Lanka) satellite. The reentry is estimated to be on 24th August 2021 after completing 1134 orbits.

END OF BIRDS-3 UPDATES

05. Blank



Page 16 of 146



BIRDS Project Newsletter – No. 65

Page 17 of 146



Page 18 of 146



BIRDS Project Newsletter – No. 65

Page 19 of 146



BIRDS Project Newsletter – No. 65

Page 20 of 146

06. Report from Paraguay

FIUNA



FPUNA

UNG

CApacity BUilding in REsearch & Innovation For Space The "CABURE+I 4S" Project

Newsletter

News from Paraguay June 2021

<u>Contributors</u>: Members of The CABURE+I 4S Project Team

Edited by: Cristian Coronel and Dr Kurita



Paraguay Space Agency



BIRDS Project Newsletter – No. 65

Page 21 of 146

Congratulations to CABURE+I 4S members for finishing their final graduation project.

On April 21 students Cristhian Coronel and Mayra Mosqueda, from the Nihon Gakko University, successfully finished the oral exam and presentation of their graduation project titled "Diseño y Construcción de un Prototipo de Módulo Didáctico para Pruebas de Desarrollo de Nanosatélites" (Design and construction of a Didactic Module prototype for Nanosatellite development tests). The students did an outstanding presentation. Examination members and guests were impressed with the results.

The defense was held virtually, this is, to comply with the sanitary measures of the Nihon Gakko University.



Screen capture of Cristhian and Mayra during the beginning of their online presentation. They looked nervous!

Paraguay Space Agency (AEP) president, Liduvino Vielman, participated as a guest during the event. Here is a snapshot during the student presentation.





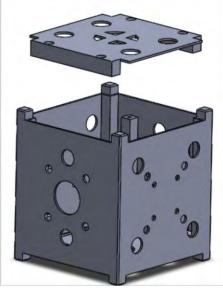
BIRDS Project Newsletter – No. 65

event.

Page 22 of 146

The Didactic CubeSat project

The presented prototype made by the two electromechanical engineering students consist of a low cost implementation of the COTS hardware components available in Paraguay's local market, the students made the prototype with all of the components as is, without any sort of modifications. The students seek to obtain an easy to make and easy to use product.



This picture shows the early

stages of the 3D model used for

the external structure for the

prototype.



The structure was made using 3D printing technology.

<complex-block><complex-block>

For the implementation of the CubeSat testing and development practices they designed an interactive GUI using MyOpenLab, a Java based graphical programming software.



BIRDS Project Newsletter - No. 65

Page 23 of 146

The Didactic CubeSat project



The main components are a Raspberry Pi Zero W board and an Arduino board which, alongside sensors and batteries where mounted on universal protoboards. This gives the possibility of modification and improvement of the prototype



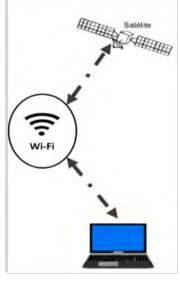
The boards are mounted together using a series of header pins placed in a way to form the cube shape

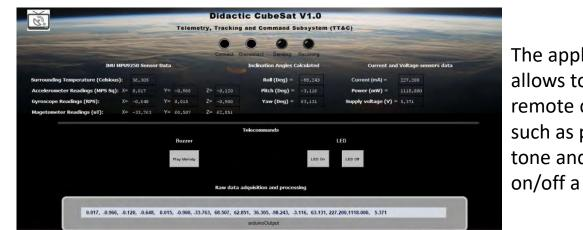
Finally the board assembly is mounted inside the external structure and the CubeSat prototype is then closed and secured with common 3mm screws. The electric power supply board containing the batteries, has a 3.5mm jack that works as the remove before flight switch. This has to be removed to turn on the prototype.



The Didactic CubeSat project

The prototype also implemented a local network based communication set up. Consists of the use of the wifi capabilities available in the Raspberry Pi Zero W board. The application connects to a server address set on the raspi and gathers all the data collected by the sensors to be shown in a computer that runs as the client. This way the prototype resembles the same basic principle of operations that a CubeSat would perform in space.





The application also allows to perform remote commands such as playing a tone and turning on/off a LED

One of the final thoughts shared by the upcoming new electromechanical engineers was: "We believe that this prototype will help to create more interest in the space science and technology area for future works and help create new research interests to be carried on by the new generations students in Paraguay."

- Cristhian Coronel and Mayra Mosqueda.





BIRDS Project Newsletter – No. 65

Page 25 of 146

07. Kyushu National Museum

The **Kyushu National Museum** (九州国立博物館, Kyūshū Kokuritsu Hakubutsukan) opened on October 16, 2005, in Dazaifu near Fukuoka City—the first new national museum in Japan in over 100 years, and the first to elevate the focus on history over art. The distinct modern impression created by the architectural facade is mirrored in the Museum's use of technological innovations which are put to good in making the museum's collections accessible to the public. For example, the museum's extremely high resolution video system, with the latest image processing and color management software, serves both in documenting the objects in the museum's collection and also in expanding access beyond the limits of a large, but finite exhibition space. *From Wikipedia*

https://en.wikipedia.org/wiki/Kyush u National Museum

- 会期:令和3年7月20日(火)~8月29日(日)
 前期7月20日~8月9日・後期8月11日~8月29日
- 休館日:月曜日 *ただし、8月9日(月)、8月16日(月)は開館。
 8月10日(火)は休館
- 開館時間:9時30分~17時00分(入館は16時30分まで)*夜間 開館の実施状況については、当館ホームペー ジ等でご確認ください。

観覧料:一 般 2,000円(1,800円)
 高大生 1,200円(1,000円)
 小中生 800円(600円)

STARTS 20 JULY

Video about "Aesthetic Connections" in Nihongo https://www.youtube.com/embed/3JjPsKqX90Q



Kyushu National Museum Exhibition Calendar (April 2021–March 2022)

	Special Exhibition Hall (3F) The Reproduction of	Cultural Exchange Exhibition Hall (4F)		
ACT		New Acquisitions Showcase		Apr
May	Shoso in Treasures Encountering Tenpyo Craft smarship through the Recreation of 8th Century Works	13 Арг – 23 Мау		May
Jun.	20 Apr - 13 Jun			Aus
Jul.	Aesthetic Connections An from the Japanese Imperial Collection 20 Jul – 29 Aug	The Colorful World of Ancient Glass An Okayama Otient Museum Collection Showcase		Ņ
Aug			Ming Expression in Edo Temples Commemorating the 330th Death Anniversary of Buckhiet	Aug
SHP		6 Jul – 3 Oct	Sculptor Fan Darokheng 17 Juli – 10 Oct	Sep
04	In the Embrace of the Mountains and Seas Nature in the Japanese Imagination 9 Oct – 5 Dec		-	Oci
7504		Tewaza Recreating Ryukyuan Handicraft Culture 19 Oct – 12 Dec		No
Dec				Dec
ia= 2033		Hatsune Maki-e Lacquer Trousseau National Treasure from the Tokugawa Art Museum		-kan Jū
		1 Jan 2022 - 30 Jan 2022		-
Feb	Commemorating the 1200th Anniversary of Salcho's Death Buddhist Art of the Tendai School			Feb
-	8 Feb 2022 - 21 Mar 2022			Ma



BIRDS Project Newsletter - No. 65

Page 26 of 146



8-minute YT video about this museum in English

https://www.youtube.com/watch?v=5f2rEdYVsL0



BIRDS Project Newsletter – No. 65

Page 27 of 146



HOW TO GET TO THE MUSEUM FROM TENJIN, FUKUOKA CITY:

https://www.kyuhaku.jp/en/visit/visit_map.html

END OF THIS SECTION



BIRDS Project Newsletter – No. 65

Page 28 of 146

08. 3-min. Nihongo video to showcase FSSC (Foreign Student Sports Circle)



BERDS

BIRDS Project Newsletter – No. 65

Page 29 of 146

09. Kyutech and the international CIBER-2 Project



Source: https://www.kyutech.ac.jp/whats-new/press/entry-8310.html

Good news from the CIBER-2 Project.

Kyutech is involved in this international astronomy research effort.



See NASA's report on the next page.



BIRDS Project Newsletter – No. 65




Rocket Team to Discern if Our Star Count Should Go Way Up

UPDATE June 7, 2021: The *Cosmic Infrared Background Experiment-2* or **CIBER-2** was successfully launched on a NASA Black Brant IX sounding rocket [shown above] at 2:25 a.m. EDT from the White Sands Missile Range in New Mexico. Preliminary indications show that the intended targets were viewed by the payload and good data was received. The payload flew to an apogee of about 193 miles before descending by parachute for recovery.

READ THE ENTIRE ARTICLE: <u>https://www.nasa.gov/feature/goddard/2021/rocket-team-to-discern-if-our-star-count-should-go-way-up</u>



10. Self-intro by Jeje Kudakwashe (incoming PNST student from Zimbabwe)



I will be starting my master's degree in Electrical and Space Systems Engineering at Kyushu Institute of Technology in September. I have always been interested in researching about space as there are so many possibilities in space. I was dumbstruck on hearing about my success and being chosen as a final candidate for the Post-graduate study on Nano-Satellite Technologies (PNST). The thought of moving half way across the world reminds me of the time I spent in Russia. I cannot wait to learn and experience the Japanese language and culture and mostly how to build the future of Zimbabwean Satellites.



AND SP

Student activities at Samara University



Department of Aircraft designing and construction at Samara (*The department I graduated from*)



Classroom in Samara University

https://smapse.com/samara-state-university-samara-state-university/

CubeSat projects at Samara university

https://www.topuniversities.com/universities/samara-national-research-university-samara-university



BIRDS Project Newsletter – No. 65

Page 33 of 146

Educational Background



Aircraft designing lab in Samara University



Aircraft engineer in the engine faculty in Samara University



BIRDS Project Newsletter – No. 65

Page 34 of 146

The Food in Russia



Borscht

In Russia I learnt how to speak Russian and I am looking to forward to learn Japanese, for now I only know Arigato gozaimasu- thank you



BIRDS Project Newsletter – No. 65

Page 35 of 146



Site seeing – the Orthodox temples in Russia

Sight Seeing in Russia





Space Museum in Samara Russia



BIRDS Project Newsletter – No. 65

Page 36 of 146

Sites near Kyutech I Intend to visit ...





- Kokura castle
- Shimonoseki
- Mojiko
- Mt Sarakura





Kudakwashe at the Amateur Radio License Course

Current Activities

Upon completion of my studies I came to Zimbabwe and now I am working as a Space Engineer at the Zimbabwe National Geospatial and Space Agency (ZINGSA). I am currently conducting my Armature Radio License Course and having this license will facilitate me to contribute on ground station operations at ZINGSA also when I join Kyutech, I look forward in operating other satellites.

At Kyutech I will be in this program:



End of this section



Page 38 of 146

11. Australian Space Discovery Centre in Adelaide, Australia



https://www.industry.gov.au/australian-space-discovery-centre

This innovative "space outreach facility" was opened on 31 March 2021 in Adelaide, Australia.

All the material in this section was provided by the Australian Space Discovery Centre in the form of a *Media Pack*.



BIRDS Project Newsletter – No. 65













The following people were the official spokespeople for the opening of the *Australian Space Discovery Centre*

- The Hon. Scott Morrison MP Prime Minister of Australia
 The Hon. Christian Porter MP Minister for Industry, Science and Technology
- The Hon. Paul Fletcher MP Minister for Communications, Urban Infrastructure, Cities and the Arts
- ◆The Hon. Steven Marshall MP Premier of South Australia
- Mr Enrico Palermo Head, Australian Space Agency
- Dr Jason Held CEO, Saber Astronautics



Quotes attributable to the Hon. Scott Morrison MP, Prime Minister of Australia

- "The Australian Space Discovery Centre will be the goto destination for curious minds to learn about the wonders of space and to see themselves as part of Australia's space story," the Prime Minister said.
- "But the Discovery Centre isn't just for the young and the young at heart – the cutting-edge Mission Control Centre will enable our local space businesses to track and control their very own missions and satellites, providing critical new capability here on home soil."

Quote attributable to the Hon. Christian Porter MP, Minister for Industry, Science and Technology

"Careers in space aren't all about being an astronaut. From manufacturing, to engineering, space medicine, geology, AI and computing, there are thousands of opportunities being created in this rapidly-growing sector - and we want to inspire the next generation to consider one of these exciting jobs,"

Quote attributable to the Hon Paul Fletcher MP, Minister for Communications, Urban Infrastructure, Cities and the Arts

"The Adelaide City Deal sets out a plan to boost the economic and social vibrancy of Adelaide. The Discovery Centre and Mission Control Centre at Lot Fourteen will be an important part of this plan,"

Quote attributable to the Hon. Steven Marshall MP, Premier of South Australia

- "The Federal Government has an ambition to grow the size of the Australian space economy to \$12 billion by 2030 and create an additional 20,000 jobs," said the Premier.
- "South Australia will lead this charge and that's a coup for our state. Young South Australians should have stars in their eyes."

Quotes attributable to Mr Enrico Palermo, Head of the Australian Space Agency

- "We are establishing infrastructure for critical space flight and engineering capability," Mr Palermo said.
- "Companies and researchers at university will be able to utilise the Mission Control Centre for pre-flight testing, launch support, as well as communications during flight."

Quote attributable to Dr Jason Held, CEO of Saber Astronautics

"This mission control centre brings Australia into the 21st century, so all of the new companies that are growing in Australia get a leap ahead capability and a competitive edge in terms of flight safety and mission success"



Background

- The Australian Space Discovery Centre is a brand new, interactive centre in Lot Fourteen in Adelaide.
- It aims to inspire the Australian community and the next generation of the space workforce through stories of opportunity, curiosity and technology.
- It has been developed in partnership between the Australian Space Agency and Questacon the National Science and Technology Centre

The Discovery Centre will include:

- > a space gallery featuring hands-on experiences and information on Australia's growing space sector
- a Careers Hub, which will showcase job opportunities in the local space industry
- information on STEM education options for young people to explore pathways for a future in space
- an operational Mission Control Centre, viewable through a theatrette for live space events, guest speakers and opportunities to engage with space experts

What is in the Australian Space Discovery Centre?

The Australian Space Discovery Centre includes four interconnected areas:

Space Gallery: the Space Gallery celebrates Australia's contemporary work and excellence in the space sector.

Explore Australia's expertise in aerospace and some of our cutting-edge propulsion systems.

Discover the unique challenges and opportunities of operating in space.

Learn about Australia's contributions to the global space industry and how space impacts our everyday life.

Discover how Australia's expertise in remote operations will benefit future human spaceflight.

Careers and Information Hub: The Careers and Information Hub challenges ideas about space careers. It connects visitors with paths to space jobs with a focus on STEM. The hub also covers other space disciplines including art, history, law, and diplomacy. The Careers and Information Hub provides opportunities for self-learning as well as staff-guided discovery.

Mission Control Centre and Theatrette: The Mission Control Theatrette is a multipurpose theatre, looking directly into the Mission Control Centre. Saber Astronautics operates the Mission Control Centre, called the Responsive Space Operations Centre. It provides facilities to control small satellite missions with real-time control and testing.

Endeavour Room: The Endeavour Room is named after the space shuttle Endeavour. The Endeavour took Andy Thomas, an Australian-born astronaut, to space. The Endeavour Room is a place for the space sector to connect with the public. Programs, meetings, video conferences and events can be held in the Endeavour Room.



BIRDS Project Newsletter - No. 65

Page 42 of 146

What is the Mission Control Centre?

The Mission Control Centre (MCC) is located in Adelaide's new innovative Lot Fourteen precinct, adjacent to the Australian Space Discovery Centre.

Operated by Saber Astronautics and branded as part of Saber's Responsive Space Operations Centre (RSOC) program, the new centre offers concurrent design services, pre-flight testing, launch support and live on-orbit operations services for the commercial space sector. Missions conducted from the RSOC in Adelaide are supported by Saber's heritage machine learning capabilities and innovative 3D gaming technologies.

The centre in Adelaide joins Saber's established RSOCs in Colorado, USA and Sydney, Australia for 'follow the sun' operations. The RSOC will support flight operations for commercial and government missions.

Operational information

The Discovery Centre will open to the public following rigorous testing throughout April.

- Bookings are now open from May, <u>https://www.industry.gov.au/australian-space-discovery-centre/visit</u>
- ■The Centre will open Wednesday Sunday 10am-5.15pm.
- ■At this time, the Discovery Centre will be free to the public with a small fee for school groups and for events.
- ■The Centre's target audience is young people, families and school groups.
- An online booking system and check in system will ensure contract tracing, and to fit within the required space.
- Funding for the full project involving the Australian Space Discovery Centre forms part of the Federal Government's Adelaide City Deal:

-\$6 million for the Australian Space Discovery Centre





Economic impacts

- The work of the Australian Space Discovery Centre will contribute to the Government's goal of tripling the size of Australia's space sector and creating up to another 20,000 jobs by 2030.
- It also closely aligns with the fourth strategic pillar in the Government's Australian Civil Space Strategy: inspiring and improving the lives of all Australians.
- In the 2018-2019 financial year, the Australian space sector generated \$4.56 billion in revenue, which is a 5.8 per cent increase from 2016-2017.
- In the same year, the Australian space sector had a headcount of 11,500 workers, which is a 10.8 per cent increase from 10,400 over previous.
- Importantly, the Australian Space Discovery Centre's program will highlight how space is part of improving our everyday lives and solves problems to make our lives on Earth safer – like helping us find our way on Google maps, planning and responding to bushfires, and supporting defence and national security.

END OF THIS SECTION



12. Report from Zimbabwe: Ground station RF test

ZIMBABWE NATIONAL GEOSPATIAL AND SPACE AGENCY GROUND STATION RF TEST







Article by: MARIE ANN ZINGSA OUTREACH OFFICER , 10 June 2021



BIRDS Project Newsletter – No. 65

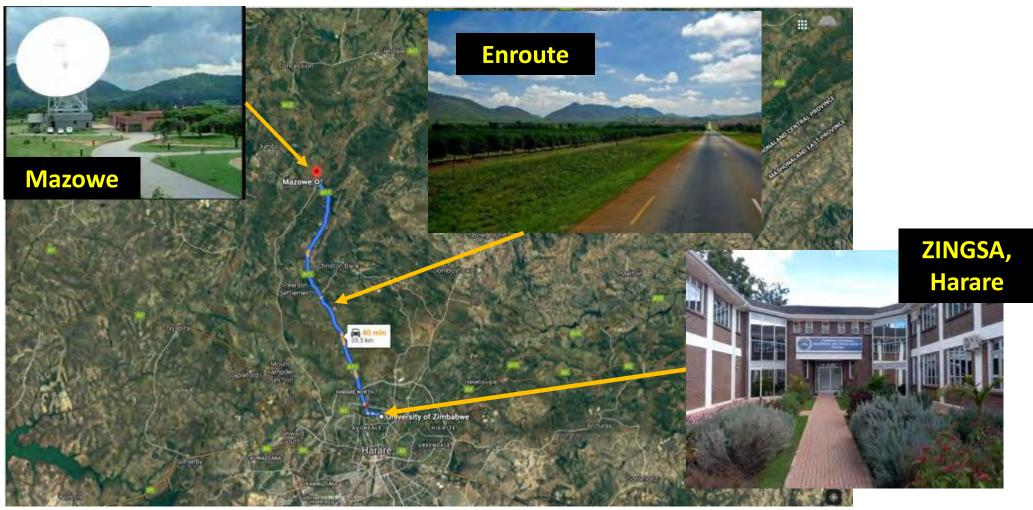
Page 45 of 146

Mazowe Ground Station Radio Frequency Feasibility Test

- ZINGSA is in building ZIMSAT-1 along with other projects, the ZINGSA engineers conducted ground station RF Feasibility Test in order to see if the site is suitable for ZIMSAT-1 operations.
- The RF test was successful thus the operation is proceeding as scheduled.



THE 40-MINUTE DRIVE FROM ZINGSA TO MAZOWE GROUND STATION





BIRDS Project Newsletter – No. 65

Page 47 of 146

ZIMBABWE GROUND STATION RF TEST



a

b

C

Space operations and launch services engineers conducting an RF-Test on ground station site at the designated antenna deployment site.

- (a) The Spectrum Mobile Monitoring System loaded with equipment fo RF test.
- (b) Set up for spectrum analysis using Antennas
- (c) Engineers pose behind the Spectrum Mobile Monitoring System



ZINGSA MAZOWE GROUND STATION



View of the mountain from the top of the earth station station

Mountains around the ground control station area



BIRDS Project Newsletter – No. 65

Page 49 of 146

Sites Around Mazowe Earth Station





Mazowe Hotel



Pamushana Guest lodge

https://twitter.com/pamafrigroup/status/1305144864229806082



Mazowe Dam leisure area https://www.pinterest.com.au/pin/536421005615041342/



Mazowe orange crush from Mazowe citrus farms

END OF THIS SECTION



BIRDS Project Newsletter – No. 65

Page 50 of 146

13. Report from Zimbabwe: Amateur radio licensing course





Article by: MARIE ANN ZINGSA OUTREACH OFFICER , 10 June 2021





BIRDS Project Newsletter – No. 65

Page 51 of 146

ZINGSA AMATEUR RADIO LICENSING (ARL) COURSE

- ZINGSA is currently training its personnel for satellite operations to meet the ZIMSAt-1 launch and for this ZINGSA trained 15 engineers from various departments.
- The training is still in progress and being done locally.
- Space engineers, Space scientists and Space operations and launch engineers are being trained.



ENGINEERS' AMATEUR RADIO LICENSING (ARL) COURSE



A total of 15 engineers at ZINGSA are already training for ARL. These are from both the Space Engineering and SpaceOps Department.



Enjoying Lunch after one of the training sessions



ZINGSA engineers having an online mock exam



BIRDS Project Newsletter – No. 65

Page 53 of 146

Amateur Radio License Course



• Some ZINGSA engineers and the TelOne instructors pose for photos during a break time

END OF THIS SECTION




BIRDS Project Newsletter – No. 65

Page 54 of 146

14. ADCS simulator that was built at VNSC



Vietnam Academy of Science and Technology VIETNAM NATIONAL SPACE CENTER VIETNAM NATIONAL SPACE CENTER



This article was written by PHAM Anh Minh <pham.minh-anh443(at)mail.kyutech.jp> and submitted to BPN on 9 June 2021.

He is a PNST fellow and is pursuing a Phd here at SEIC. After graduation, he will return to VNSC, where he is employed as an engineer. He received his masters degree at Keio University.

This article describes in brief a system simulator that was designed and built at VNSC. The simulator verifies the design of a ADCS (Attitude Determination and Control System) of a small satellite.

Vu Viet Phuong (ADCS Simulator Project Leader)

Dynamics Team

- Le Xuan Huy
- Phan Hoai Thu
- Trinh Hoang Quan
- Nguyen Minh Quan
- Pham Anh Minh
- Hoang The Huynh

Electronic Team

- Nguyen Van Thuc
- Nguyen Son Duong
- Nguyen Tien Su
- Nguyen Minh Thao
- Ngo Thanh Cong
- Pham Kim Cuong

Structure team

- Truong Xuan Hung
- Bui Nam Duong
- Nguyen Duc Minh
- Tang Quang Minh
- Trinh Thang Long
- Tran Cong Duong

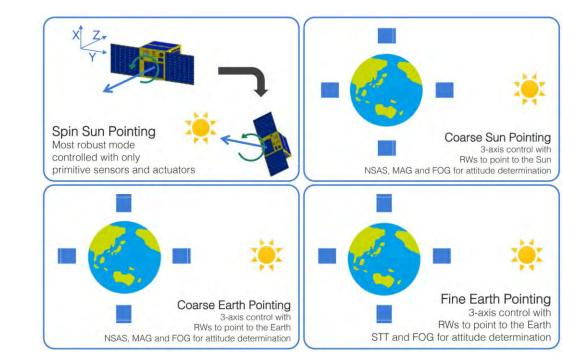


ADCS Simulator of VNSC

ADCS design

- Consider the requirements of the mission
- Consider the operation scenario.
- Etc.

How can we verify ADCS design?



Model In the Loop Simulation

 Only simulation computer is used

Software In the Loop Simulation

 Only simulation Computer is used

Processor In the Loop Simulation

 Simulation and flight computer is used

Hardware In the Loop Simulation

 All ADCS hardware is used

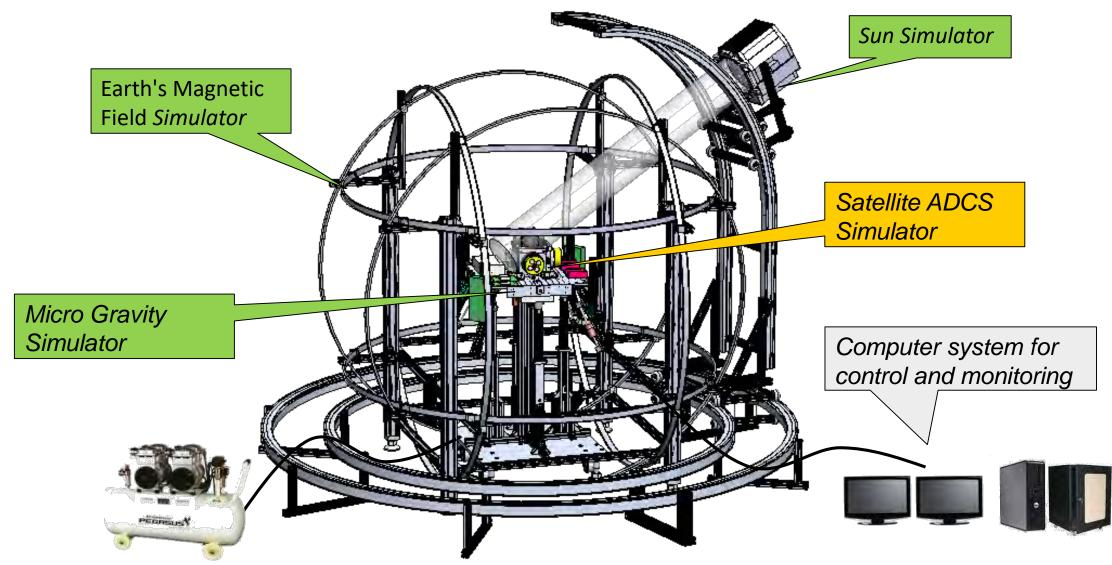
Attitude Determination and Control System Simulator (ADCSS) is the system to do hardware in the loop simulator



BIRDS Project Newsletter – No. 65

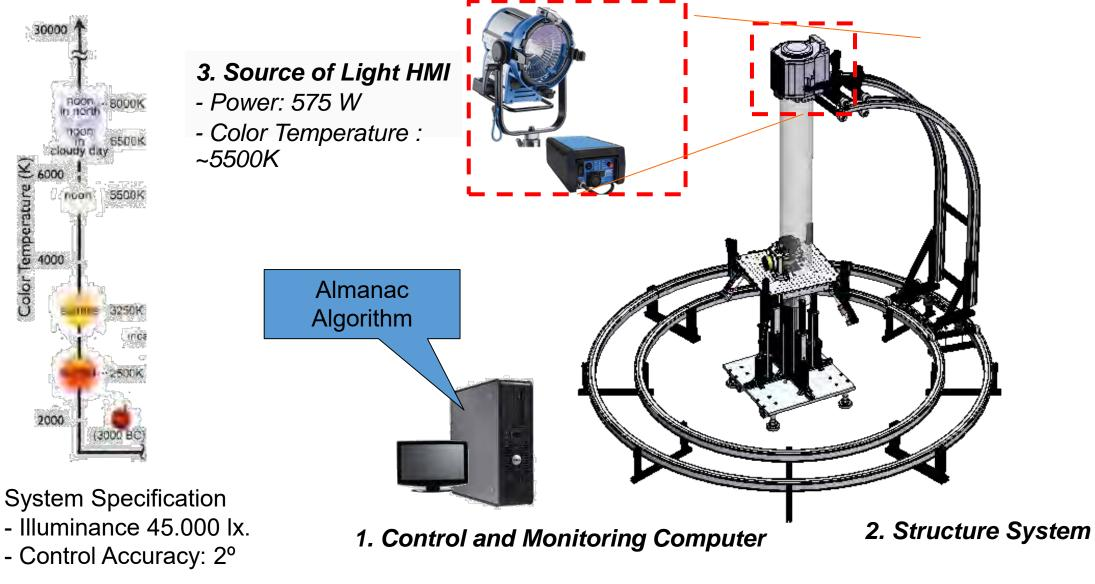
Page 56 of 146

The Overall System





Sun Simulator

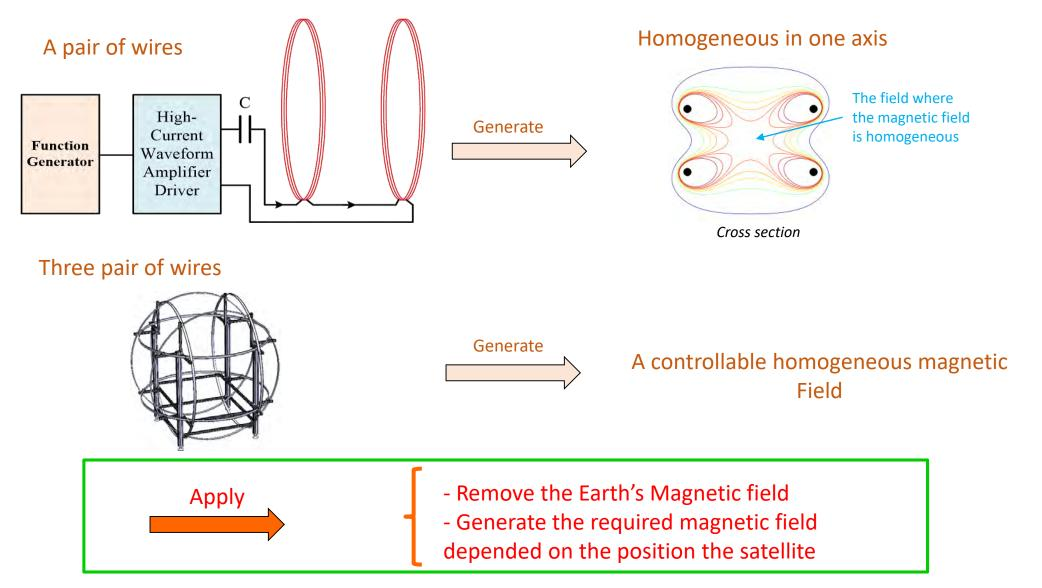




BIRDS Project Newsletter – No. 65

Page 58 of 146

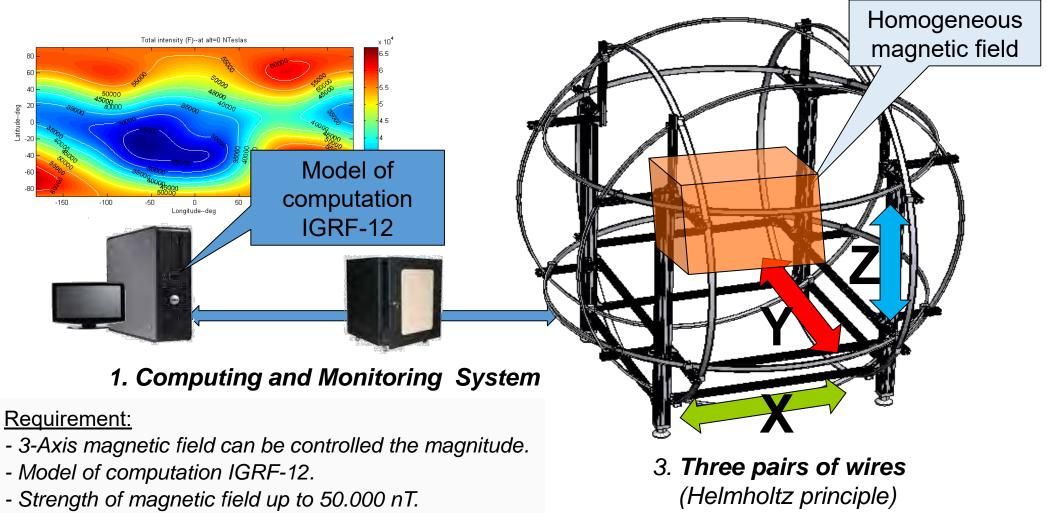
Earth's Magnetic Field Simulator





Page 59 of 146

Earth's Magnetic Field Simulator



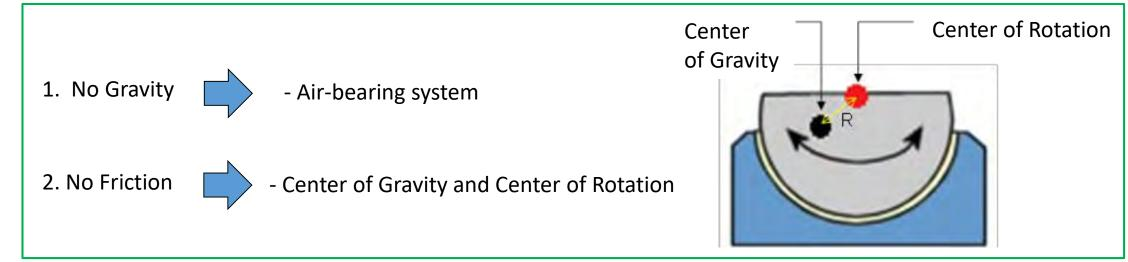
- Accuracy: 5%.

BIRDS Project Newsletter – No. 65

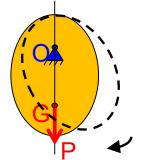
Page 60 of 146

Micro Gravity Simulator

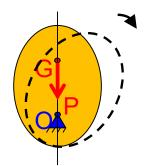
Principle

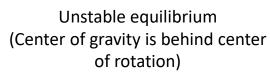


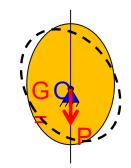
Mechanical equilibrium principle



Stable equilibrium (Center of gravity is under center of rotation)







Indifferent equilibrium (Center of gravity and center of rotation are coincident)

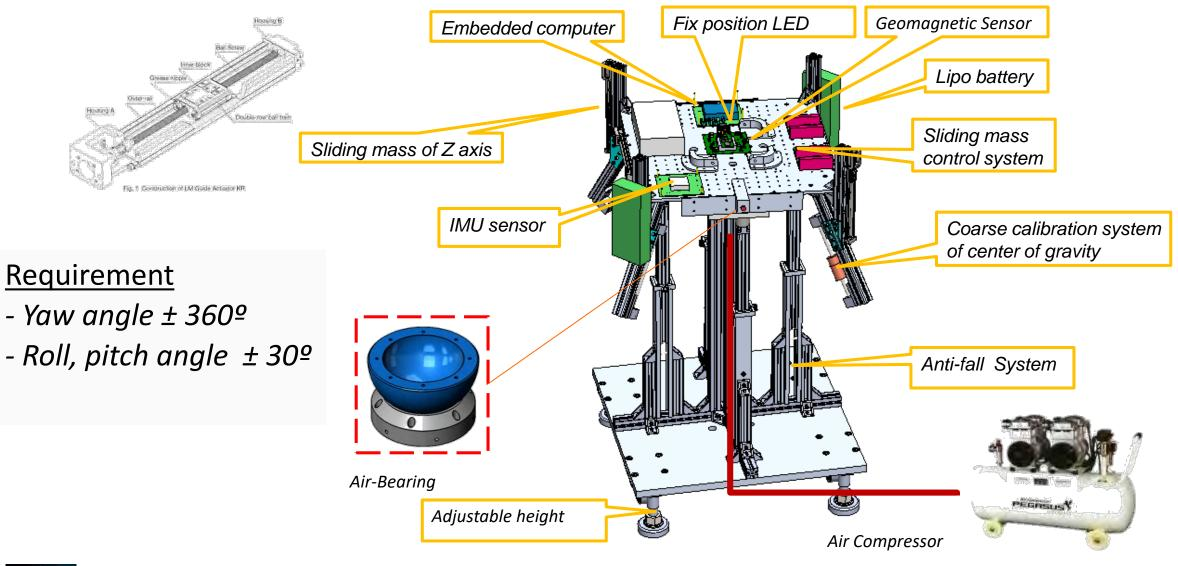


BIRDS Project Newsletter – No. 65

Page 61 of 146

Micro-Gravity Simulator






BERDS .


BIRDS Project Newsletter – No. 65

Page 62 of 146

Testbed Design and Integration



Integrated micro-gravity simulator



Air-bearing System



Anti-fall System



BIRDS Project Newsletter – No. 65

Integrated System and Demonstration



Video of Testing

https://www.youtube.com/watch?v=yIF7IX8wJ3c

End of this article by Minh



BIRDS Project Newsletter – No. 65

Page 64 of 146

15. BIRDS-4: Solar cell attachment training for other projects





BIRDS Project Newsletter – No. 65

Page 65 of 146

Training for Wood satellite project

Pooja and I (Hari), on behalf of the BIRDS-3 and BIRDS-4 Projects, provided training for Kyoto University's wood satellite project team members.

In addition, we provided training and shared our experience with solar cell attachments on board. During the training time, Prof. Nakamura and Prof. Murata, along with Mr. Sotsuka (student), practiced installing the cover glass on wooden board.

Kim sensei (Kyutech) was in charge of overseeing and supervising the training. We teach them how to attach the solar cell well to wooden board during the training. Then, we had showed them to require all materials and equipment for this work.



RTV putting on board by professor



Date: 6 April, 2021 Venue: Clean room ,3rd Floor, SBVL



RTV prepared by Mr.Sotsuka

Photos: Hari and Kim sensei



Article by:

Hari Ram SHRESTHA





BIRDS Project Newsletter - No. 65

Page 66 of 146

Important points

1.Before beginning work, gather the required tools and components and clean the work table and others.

2. Secure cables on the ground to avoid trip hazards. Personal grounding is important during working hours.

3.During the RTV preparation time, put the cross linker RTV S691A (red constituent) and catalyst RTV-S691B (transparent constituent) quite steadily and they're very costly.

3.Solar cells are fragile and pricey. Be responsible and aware care of it when working with attachments.

4.Apply the conductive glue to the desired position on the PCB as uniformly and finely as possible.

5.During work, follow the manual step by step, which is titled 'solar cells attachment procedure and its verification process."

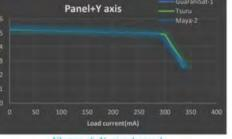




All pictures related on Solar cells attachments and its verification procedures



		Data +	Y Panel		
I	GuaraniSat-1		Tsuru		Maya-2
0	5.28	0	5.25	0	5.3
50	5.2	50	5.212	50	5.23
100	5.163	100	5.165	100	5.18
150	5.1	150	5.116	150	5.12
200	5.05	200	5.062	200	5.06
250	4.98	250	4.996	250	4.98
300	4.88	300	4.898	290	4.89
336	2.58	341	2.6	342	2.6
	Dom		ute.	G	uaraniSat-1





Article by:

Hari Ram SHRESTHA






BIRDS Project Newsletter - No. 65

Page 67 of 146

Training for BIRDS-5 teams



Kamitani and Derrick were testing solar power generation from the solar panel



Similarly, I instructed the BIRDS-5 team members on solar cell attachments. During training, Kamitani, Derrick, and Victor were the members who participated.



During solar cell and PCB soldering



Article by:

Hari R. SHRESTHA




End of this article by Hari



BIRDS Project Newsletter – No. 65

Page 68 of 146





BPN=BIRDS Project Newsletter



¿Estudiar en el extranjero?

Uno de los principales obstáculos para muchos estudiantes, especialmente en países en vías de desarrollo, es la falta de recursos económicos para poder continuar con sus estudios superiores. Es por ello que estudiar en otro país parece una utopía, más aún si hablamos de estudiar carreras afines a la industria espacial. No obstante, las becas son una excelente oportunidad tanto a nivel académico como a nivel profesional y personal. En este artículo, te compartiré sobre el programa Post-graduate Study on Nano-satellite Technologies (PNST), del cual formo parte desde octubre de 2020.

United Nations/Japan Long-term Fellowship Programme "Post-graduate Study on Nano-Satellite Technologies (PNST)"



UNITED NATIONS Office for Outer Space Affairs Kyushu Institute of Technology

Kyushu Institute of Technology (Kyutech) y la Oficina de Asuntos del Espacio Ultraterrestre de las Naciones Unidas (UNOOSA, por sus siglas en inglés), han puesto en marcha un programa para estudiantes de posgrado, provenientes de países en vías de desarrollo o de naciones que aún no tienen acceso al espacio. El programa ofrece estudios de maestría y doctorado bajo el Space Engineering Internacional Course (SEIC), en el cual, los estudiantes aprenden sobre el diseño y desarrollo de nano-satélites. En cada convocatoria, un total de seis estudiantes, tres de maestría y tres de doctorado, son seleccionados para obtener una beca otorgada por el Ministerio de Educación, Cultura, Deportes, Ciencia y Tecnología de Japón, mejor conocido como MEXT, y puedan realizar sus estudios de posgrado en Kyutech.





¿Estudiar en el extranjero?

REQUISITOS

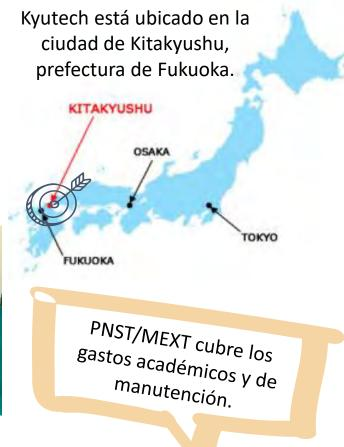
- Ser menor de 35 años.
- Tener buen dominio del idioma inglés.
- Ser ciudadano de países en vías desarrollo.
- Haber cursado estudios de pregrado o maestría en carreras afines a Ingeniería.
- ¡Ser apasionad@ por el espacio!



Fig. 1. Proyecto Birds-3, conformado por Sri Lanka, Nepal y Japón.



Fig. 2. Proyecto Birds-4, conformado por Filipinas, Japón y Paraguay.





BIRDS Project Newsletter – No. 65

Page 71 of 146



¿Estudiar en el extranjero?

DOCUMENTOS PARA APLICAR A LA BECA

- Formulario de nominación.
- Formulario de aplicación.
- Cartas de recomendación
- Historial académico (notas).
- Formulario de aplicación para la beca MEXT.
- Plan de estudio e investigación.
- Lista de verificación de documentos (checklist)

El programa de estudios en Kyutech es el Space Engineering Internacional Course (SEIC), en cual se cubren diferentes asignaturas relacionas al diseño, desarrollo y pruebas para un CubeSat. Para más información sobre SEIC/PNST puedes leer la presentación elaborada por Maeda-sensei, profesor adjunto en Kyutech y responsable del promover el programa PNST.

https://kyutech-cent.net/unitednations.html

Haz clic aquí 🏼 🌌

https://www.unoosa.org/oosa/en/ourwork/psa/bsti/fellowships.html

THE ONE AND ONLY WEBSITE FOR PNST



Space Engineering International Course



BIRDS Project Newsletter – No. 65

Para más información...

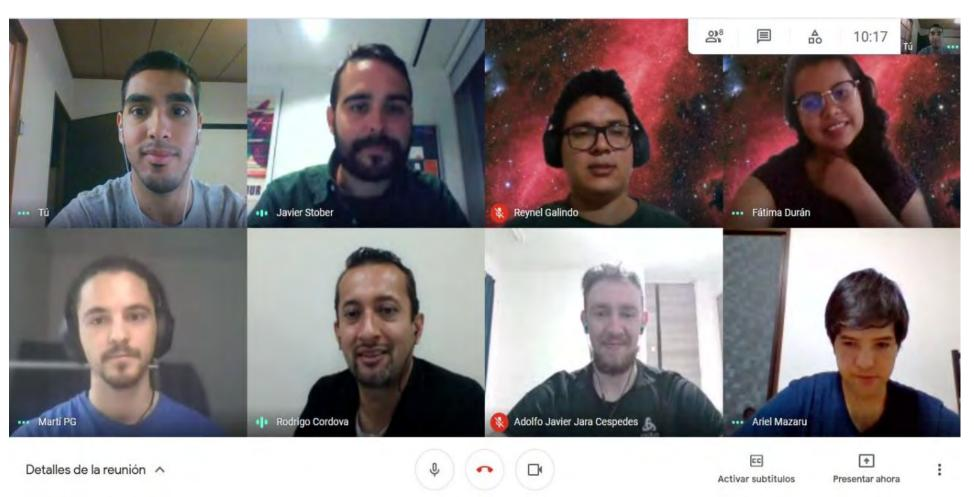
Page 72 of 146



Mesa Redonda: Kyutech-MIT Media Lab



El 17 de mayo a las 9:00 AM (GMT+9) se llevó a cabo una Mesa Redonda entre estudiantes hispanohablantes de Kyutech y el Dr. Javier Stober, miembro de MIT Media Lab. Durante esta actividad, compartimos sobre nuestra investigación y también el Dr. Stober explicó algunas iniciativas para promover la industria espacial en la región Iberoamericana.





BIRDS Project Newsletter - No. 65

Page 73 of 146



Mesa Redonda: Kyutech-MIT Media Lab







BIRDS Project Newsletter – No. 65

Page 74 of 146



Otras actividades

El día 14 de mayo a las 7:00 PM (GMT-6), *Maeda-sense*i y el *Dr. Rodrigo Córdova* participaron como ponentes invitados al evento *Speaker of the Month – El Salvador Webinar Series*, una actividad llevada a cabo por los *Puntos Nacionales de Contacto para El Salvador* en *Space Generation Advisory Council (SGAC), Ing. Alfredo Morales y mi persona*. Durante esta actividad, Maedasensei dio una presentación sobre el programa SEIC; seguidamente, el Dr. Rodrigo Córdova participó con el tema "Desarrollo de CubeSats en Kyutech: Diseño, Construcción, Ensamblaje y Operación".

Para más información sobre SGAC... https://spacegeneration.org/

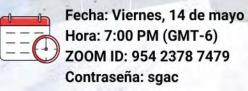


TION Speaker of the Month Kyu NCIL El Salvador -- Webinar Series--



Introducción al "Space Engineering International Course (SEIC)" Programas de Maestría y Doctorado Prof. George Maeda, Profesor Adjunto Kyushu Institute of Technology (KYUTECH) *Presentación en inglés

Desarrollo de CubeSats en KYUTECH: "Diseño, Construcción, Ensamblaje y Operación" Dr. Rodrigo Cordova, Investigador Postdoctoral en el Laboratory of Lean Satellite Enterprises and In-Orbit Experiments (LaSEINE) Kyushu Institute of Technology (KYUTECH) *Presentación en español



Moderadores:

Alfredo Morales & Fatima Duran Puntos de Contacto de El Salvador NPoC's

END OF FATIMA'S COLUMN FOR THIS MONTH



BIRDS Project Newsletter – No. 65

Page 75 of 146



UITMSAT COLUMN

15 June 2021 -- Column No. 18

Editor: FATIMAH ZAHARAH BINTI ALI (*ali.fatimahzaharah@gmail.com*) PhD CANDIDATE, LABORATORY OF SPACE WEATHER AND SATELLITE SYSTEM SCHOOL OF ELECTRICAL ENGINEERING, COLLEGE OF ENGINEERING UNIVERSITI TEKNOLOGI MARA (UITM), SELANGOR, MALAYSIA

ACTIVITIES WITH IEEE MALAYSIA COMSOC & VTS JOINT CHAPTER

Institute of Electrical and Electronics Engineering (IEEE) is an organization that brings together professionals in the field of electrical and electronic engineering (EE) and other related ones in nurturing and dedicating the technology advancement for the benefit of humanity.



Figure 1: The committees of IEEE Malaysia ComSoc & VTS Joint Chapter.



BIRDS Project Newsletter – No. 65

Page 76 of 146

17. Column #18 from Malaysia



Established in USA, the worldwide-recognized IEEE has multiple regional sections based on technical focuses.

In Malaysia, the IEEE Malaysia, consists of many chapters and societies where each of them focuses on different technical interests. Each chapter comprises of local EE enthusiasts as committees and members. Figure 1 earlier shows the line-up of 2021 committee members of Communication Society (ComSoc) and Vehicular Technology Society (VTS) Joint Chapter under IEEE Malaysia. This chapter emphasizes on communication-related technologies as main component to drive the objectives and missions of the non-profit organization.

Recently, IEEE Malaysia ComSoc & VTS Joint Chapter had organized few non-profit activities for the benefits of the societies by providing knowledge and information on communication-related field.



@comvt.org · Nonprofit Organization

🔗 Send Message


Figure 2: The Facebook homepage of IEEE Malaysia ComSoc & VTS Joint Chapter. The link to the IEEE Malaysia ComSoc & VTS Joint Chapter Facebook account is: https://www.facebook.com/comvt.org



The activities were carried out on the social media platform via the official account of IEEE Malaysia ComSoc & VTS Joint Chapter Facebook.

One activity was to provide monthly short technical writeup on any related information. The technical write-up were uploaded to the official Facebook account for public view.

In April, I had provided the short write-up on the imaging system with improved ground resolution for 1U CubeSat (refer Figure 3).



IEEE Malaysia Communications & Vehicular Technology -C-10-175 Joint Chapter May 29 at 9:31 PM - @ Short Technical Write Up Activity by ExComm Member: DESIGN OF SPACE-BASED IOT SYSTEM FOR UITMSAT-1 NANOSATELLITE by Assoc. Prof. Ir. Dr. Mohamad Huzaimy Jusoh BIRDS project is an educational program for the student to experience the whole stages of satellite development to its deployment to the ground operation. UITM becomes part of the BIRDS member with the involvement in BIRDS-2 project. Historically, this will be the first Malaysia University's nanosatellite. This antici... See More Radio Centrol tental Teneral Unit Transceiver VHF Omm directional Built-m TNC Micro-controller antenna Sensor 2. RTC Module Built-in VHF 145.825 MHz Micro-FM Radio 3. Orbital controller Uplink & Calculation program AX 25 Downlink SD card protocol & 4 Data convention commination AFSK program modulation Figure 1: Block diagram of GST sy. BIRD5-2 CubeSat Figure 4 **S&F** Payload Segment Mission Control and Data Management Segment **BIRDS Ground Station** Ground Sensor Termina TER/IP Segment (GST) Mission Contr



BIRDS Project Newsletter - No. 65

Page 78 of 146

In the following month, Dr Mohamad Huzaimy had provided information on the design of space-based IoT system for UiTMSAT-1 nanosatellite (refer Figure 4). These two (2) articles can be found on the Facebook account of IEEE Malaysia ComSoc & VTS Joint Chapter through https://www.facebook.com/comvt.org

The next activity was to utilize the Malaysian school holiday break from 7th to 11th June 2021. IEEE Malaysia ComSoc & VTS Joint Chapter had organized a free online program titled "Knowledge Sharing Program in Conjunction with School Holidays!" for school students to learn on communication related technologies. One of the topics covered for the program was "Satellite and Its Usage". The talk, which was conducted in the Malay language, was aimed to provide distinctive approach from the other typical school holiday programs an attract more student interest in the communication field.

PROGRAM PERKONGSIAN ILMU SEMPENA CUTI SEKOLAH 11 pagi – 12 tengahari 7-11 Jun 2021

Isnin 7 Jun 2021 Topik: Bagaimana Wi-Fi Berfungsi Prof. Dr. Mohamad Yusoff Alias, Multimedia University (MMU)

Selasa 8 Jun 2021 Topik: Satelit dan Kegunaannya Ts. Fatimah Zaharah Ali dan Prof. Madya Ir. Dr. Mohamad Huzaimy Jusoh, Universiti Teknologi Mara (UITM)

Jumaat 11 Jun 2021 **Topik: Bagaimama Telefon Bimbit** (Handphone) Berfungsi Prof. Madya Dr. Mardeni Roslee, Multimedia University (MMU)

Keselamatan dan Privasi Media Social

Khamis 10 Jun 2021

Malaysia (UKM)

Dr. Mahamod Ismail, IEEE ComVT Malaysia Mantan Profesor, Universiti Kebangsaan

ComSoc.

Sijil kehadiran akan diberikan kepada mereka yang hadir 3 daripada 5 ses

Topik: DIY Projek Cuti Sekolah En. Khairil Anuar, Multimedia University (MMU)

Rabu 9 Jun 2021

Tonton kami di Facebook Live: di https://www.facebook.com/comvt.org

Tenten kami di Facebook Live: di https://www.facebook.com/com/t.org

Figure 5: A poster (in Malay language) used to promote the Program of Knowledge Sharing in Conjunction with School Holidays by IEEE Malaysia ComSoc & VTS Joint Chapter.





Figure 6: A screenshot during the talk where I explained on the basic satellite information to the school students through Facebook Live. It can clearly be seen that on the right side, there are many comments mostly questions given by the participants of the talk. The program was performed live through official Facebook account for 1 hour-duration and participants can join the program even without the social media account.

The program was remarkably well received with over 100 people participated actively during each talk conducted in the program. Many questions were asked by the students in the chat box and quizzes given were answered actively by them. This showed that they are very interested to join in the knowledge-related activity.

In addition, students that joined 3 out of 5 talks of the program were entitled to received certificate of participation.

End of Malaysia's Column





18. Olayinka's World -- Column #23 (report from Nigeria)

OLAYINKA'S WORLD

COLUMN NO 23

OLAYINKA FAGBEMIRO

ASSISTANT CHIEF SCIENTIFIC OFFICER, NATIONAL SPACE RESEARCH & DEVELOPMENT AGENCY(NASRDA), ABUJA. NIGERIA. HEAD, SPACE EDUCATION UNIT FOUNDER/NATIONAL COORDINATOR, ASTRONOMERS WITHOUT BORDERS (AWB) NIGERIA NATIONAL ASTRONOMY EDUCATION CONTACT (NAEC), NIGERIA PUBLIC RELATIONS AND EDUCATION OFFICER, AFRICAN ASTRONOMICAL SOCIETY (AFAS)



15 June 2021

2nd Astronomy Outreach for Internally Displaced People's (IDP) Kids

We launched our 2nd Project at the Internally Displaced Persons (IDP) Camp on the 13th March, 2021. Another Solar Powered Astronomy Learning Hub for teaching STEM to IDP kids. This project is very strategic for the AWB Nigeria in her quest to popularize Astronomy and using it as a tool to create awareness on STEM among school kids as well as the disadvantaged kids who have been affected by the Insurgency in the North Eastern Region of Nigeria. CONTINUED NEXT COLUMN

This is made possible with the support of our Partners; Office of Astronomy for Development (OAD), Cape Town, SSVI, Brussels. Special thanks also to the National Commission for Refugees, Migrants and Internally Displaced Persons, Office of the Speaker of the National Assembly and the many wonderful Volunteers that made this project a huge success! CONTINUED NEXT PAGE



Page 81 of 146





A summary of the activities at the launch of the Solar Powered Hub project at the

> Location: Outskirts of Abuja. 13 March 2021 Date:



BIRDS Project Newsletter – No. 65

IDP Camp



Page 82 of 146

World Space

LogIn

Q

19. World Space Week for 2021

Kyutech is also celebrating WSW this year, with its theme: *"Women in Space".* If you wish to get involved, please contact Timothy of the BIRDS-5 Project. *--Editor*.

Celebrating Women in Space this October. 4-10

6,583 predominantly virtual events in 91 countries celebrated under the theme Satellites Improve Life

Read About the 2020 Theme

World Space Week

https://www.worldspaceweek.org/

More than 8,000 events in 96 countries celebrated "The Moon: Gateway to the Stars" last year (2019). This year (2020) the theme is "Satellites Improve Life." In 2021, World Space Week celebrates "Women in Space."

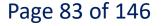
"The General Assembly declares 4 to 10 October World Space Week to celebrate each year at the international level the contributions of space science and technology to the betterment of the human condition"

World Space Week October 4 - 10

UN General Assembly resolution, 6 December 1999



BIRDS Project Newsletter – No. 65



20. Experiencing BIRDS-4 satellite operations





Submitted by: Ariel MANABE Esteban FRETES (both SEIC students, from Paraguay) on 15 June 2021.



Satellite operation experience with Birds 4 team

Have you ever wondered how a satellite is operated? Well, before starting this endless but fascinating journey in this world, many of us at some point did.

To begin with, there is a plethora of information someone needs to absorb and assimilate to understand what is going on, the road gets easier with the help of the "Elmers" though. Elmer is a curious word used in the radio amateur or HAM, to refer to a certain experienced and certificated person that teach someone else the principles of radio communication, in other words, a senpai (先輩)



One of the stations in Kyutech ground station



Article by:

Ariel MANABE Esteban FRETES





BIRDS Project Newsletter – No. 65

Page 85 of 146

Satellite operation experience with Birds 4 team

But wait, why we mention HAM radio? The answer obeys that to operate a satellite there is necessary to deal with rules and the principles governing the radio communication world, and the most important aspect, one needs to be certificated by the Federal Communications Commission, FCC). Before getting the license, let us tell how we started.

Our first senpai was Adolfo; from Birds 4 team. He showed us the basics to perform the operation correctly.

The first steps involve from connection of the equipment such as the Transceiver, the TNC, the power supply and the antenna rotator, to how getting started with the software where the exchange of information with the satellite takes place.


During the first times of operation, we became familiar with the equipment and software, and also started studying International Morse code

> CW Skimmer software showing the received CW from the satellite



Article by:

Ariel MANABE Esteban FRETES





BIRDS Project Newsletter – No. 65

Satellite operation experience with Birds 4 team

which is the "language" used to send and receive the CW, a signal with the narrowest bandwidth that contains the satellite's status.

At the beginning the whole process seemed complicated, but as we were learning from the other members of Birds 4, it got better. We also had a meeting where IZ, showed us the process by which the commands to send to the satellite are generated depending on the task or mission to be carried out. Long arrays of confusing hex numbers! Patient is needed to understand this part

Overall, is an enriching and unique experience, not always someone can say: "Hey, I will operate a satellite this afternoon", hence the opportunity to carry out the operation of a real satellite and to learn a lot about it, is just tremendous. We can observe all the data that received from, analyze it, and see if it is correct; and if they are not, be able to study the problems and look for solutions. From the team members we feel we are learning a lot and that we will continue to do so.

Do not forget we mention earlier the Ham Radio Test. Self-preparation was needed to obtain the license that allows us to operate the satellite. So, this is up to you, but remember, there is always an Elmer or senpai that can help you. The Ham test was also an interesting experience, since we were able to learn with more



Article by:

Esteban FRETES





details technical aspects related to telecommunications and thus being able to use that knowledge during the real satellite operation and communication.





A photo taken after we and fellow Kyutech students and staff involved in the satellite project took the Ham radio examination (J:COM HorutoHall, Oita – 5th June 2021).





Page 88 of 146

BIRDS Project Newsletter – No. 65



21. Japanese Gardens, by Highlighting Japan, monthly news magazine





BIRDS Project Newsletter – No. 65

Page 89 of 146



GST Column


The Eighth Column: GST Updates by Pooja Lepcha (Bhutan) and Fatima Duran (El Salvador)

15 June 2021

GST=Ground Station Terminal

Updates

The receiver payloads have arrived. Few unsoldered components were soldered, and Bootloaders for Arduino micro was uploaded to each of these boards






← Fatima at work on receiver boards



After the software code is finalized, the receiver boards (shown below) will be programmed and sent to GST Network countries.



GST

BIRDS Project Newsletter – No. 65

Performing tests outdoors with GST and receivers



Fatima and I tested the communication between the receiver boards and GST outdoors

GST

← Main gate of Kyutech, 九州工業大学

END OF GST COLUMN #8

23. Report from the Philippines

U P D A T E S F R O M T H E P H I L I P P I N E S



Philippine Space Agency

STAMINASPACE

Space Technology and Applications Mastery, Innovation and Advancement (STAMINA4Space) Program



DOST





Implemented by:





BIRDS Project Newsletter – No. 65

Page 94 of 146




Philippine Space Agency

PREPARED BY:

Tricia Zafra Jo Briones Pricila Aquino Public Relations and Information Division (PRID) Philippine Space Agency

Philippines inks two international space cooperation agreements in June

The month of June has been a momentous one for the Philippines as the country forged landmark space cooperation agreements with two international agencies.



Office for Outer Space Affairs



Through the Philippine Space Agency (PhilSA), a Memorandum of Understanding (MOU) was signed with the United Nations Office for Outer Space Affairs (UNOOSA) on 04 June 2021.

A Memorandum of Cooperation was also formalised between PhilSA and the Japanese Aerospace Exploration Agency (JAXA) on 11 June 2021.



BIRDS Project Newsletter – No. 65

Page 95 of 146

STAMINA4Space Program

STeP-UP Scholars Batch 1



signed Memorandum of Understanding Read more here: https://philsa.gov.ph/news/philsa-and-unoosa-sign-mou

Under the MOU, PhilSA and UNOOSA shall explore opportunities for:

- Joint capacity-building activities at the national level to enhance the use of space science and technology for socio-economic development, particularly in line with the implementation of the Sustainable Development Goals;
- 2. Using space-based information for disaster risk reduction and emergency response through the UN Platform for Space-based Information for Disaster Management and Emergency Response (UN SPIDER) program;
- 3. Expanding mutual collaboration on activities related to international space law; and
- 4. Securing collaboration for joint public awareness and education outreach initiatives on the importance of space science and technology for socio-economic development.



BERDS

BIRDS Project Newsletter - No. 65

QUEZON CITY/VIENNA, 04 JUNE 2021 – The Philippine Space Agency (PhilSA) and United Nations Office for Outer Space Affairs (UNOOSA) have signed an agreement on space cooperation to strengthen the institutions' shared commitment to the peaceful uses of outer space.

Signed by PhilSA Director General Joel Marciano Jr. and UNOOSA Director Simonetta di Pippo, the Memorandum of Understanding (MOU) will provide a framework for cooperation between the two parties to collaborate on various strategic areas, initiatives, and activities related to space science, technology, policy, law, education, and capacity-building. QUEZON CITY/TOKYO 11 JUNE 2021 – The Philippine Space Agency (PhilSA) signed a Memorandum of Cooperation (MOC) with the Japan Aerospace Exploration Agency (JAXA) on Friday in a virtual signing ceremony held simultaneously in Quezon City and Tokyo. The signing was led by PhilSA Director General Dr. Joel Marciano, Jr. and JAXA President Dr. YAMAKAWA Hiroshi.

> STAMINA4Space Program

STeP-UP Scholar Batch 2



PhilSA Director General Dr. Joel Joseph Marciano, Jr. (left) and JAXA President Dr. YAMAKAWA Hiroshi (right) sign space cooperation agreement

Read more here: <u>https://philsa.gov.ph/news/philsa-and-jaxa-formalize-space-cooperation/</u> https://tokyo.philembassy.net/02events/philippines-japan-sign-space-cooperation-agreement/



The MOC seeks to explore opportunities for collaboration in the areas of:

- 1. Space Applications;
- 2. Satellite Development;
- 3. Space Environment Utilization;
- Capacity building for space-related technology development, space policy, and legislation,
- 5. Space science and space exploration, and
- 6. Promotion of space industry.

With the support of the Philippines' Department of Foreign Affairs (DFA), the agreement also defines procedures of collaboration based on peaceful and mutually beneficial uses of outer space.



BIRDS Project Newsletter – No. 65

Page 97 of 146

STAMINASPACE

PREPARED BY:

Mae Ericka Jean C. Picar Information Officer, STeP-UP Project STAMINA4Space Overall Graphics/Layout Artist and Contributing Writer

Nicole V. Ignacio Information Officer, PHL-50 Project STAMINA4Space Contributing Writer and Overall Editor

F. Mara Mendoza Project Manager, STeP-UP Project STAMINA4Space Contributing Writer and Overall Editor INGRESS - 1914 H

Lunar Eclipse + Occultaion

Canon 6D Mill, Prime focus at 90mm refracting telescope May 26, 2021 PAGASA Astronomical Observatory, UP Diliman, Quezon City OUMendoza, PAGASA Astronomical Observation and Time Service Unit



EGRESS - 1934 H

HIP 79785

TOTAL LUNAR ECLIPSE

The Philippines had a chance to get a glimpse of the total lunar eclipse last May 26, 2021.

Here's one of the photos of the event taken at the PAGASA Astronomical Observatory.



BIRDS Project Newsletter - No. 65

HIP 79785

Page 98 of 146

CONGRATULATIONS,

Dr. Gay Jane Perez!

Philippine Space Agency (PhilSA)

STAMINA4Space Advanced Satellite

Philippines (ASP) Project Leader, Dr.

Gay Jane Perez, was awarded as one

of the 2021 NAST Outstanding Young

Deputy Director-General and

and Know-how Transfer for the

Scientist for Satellite Technology

(Physics).

STeP-UP Schol Batch 2



Photo courtesy of the University of

the Philippines Diliman Institute of Environmental Science & Meteorology

(UP-IESM) Facebook page



2021 NAST

OUTSTANDING YOUNG SCIENTIST

For Satellite Technology (Physics)


CONGRATULATIONS!

<u>GAY JANE P. PEREZ, Ph.D.</u> Associate Professor Institute of Environmental Science & Meteorology

RGY-RADIATION

IG MATTER (((() RESPO





PH aims to have a new EO satellite in space by 2023

Dubbed Multispectral Unit for Land Assessment (MULA), the satellite will weigh 130 kg and carry a TrueColor camera capable of capturing operational-quality images covering approximately 100,000 km² of land area daily for different environmental applications. It will also be equipped with two other payloads: Automatic Identification System (AIS) and Automatic Dependent Surveillance-Broadcast (ADS-B), which can be utilized for ship and aircraft detection and tracking.

Recently, Filipino engineers training with Surrey Space Technology, Ltd. (SSTL) in the UK passed the Qualification Status Review (QSR) — a key development in the satellite's design phase

Read more here: <u>bit.ly/3ga25YC</u>



BIRDS Project Newsletter - No. 65

Page 100 of 146





PREPARED BY:

Renzo S. Wee Christy A. Raterta Layout Designer & Contributing Writer

Marielle Magbanua-Gregorio Gladys A. Bajaro Derick B. Canceran Bryan R. Custodio Judiel L. Reyes Lorilyn P. Daquioag Contributing Writers



The Department of Science and Technology - Philippine Council for Industry, Energy and Emerging Technology Research and Development (DOST -PCIEERD) launched a science communication campaign in proliferating knowledge through a social networking platform called TikTok. Using the hashtag #AskPinoyScience, we can watch videos presenting answers to Science's most interesting questions.

The STeP-UP Batch 1 Scholars were tapped to answer a question regarding the expansion of the universe. Take a look of some of the behind the scenes pictures during production and our answer.



BIRDS Project Newsletter – No. 65

Page 101 of 146

BIG CRUNCH

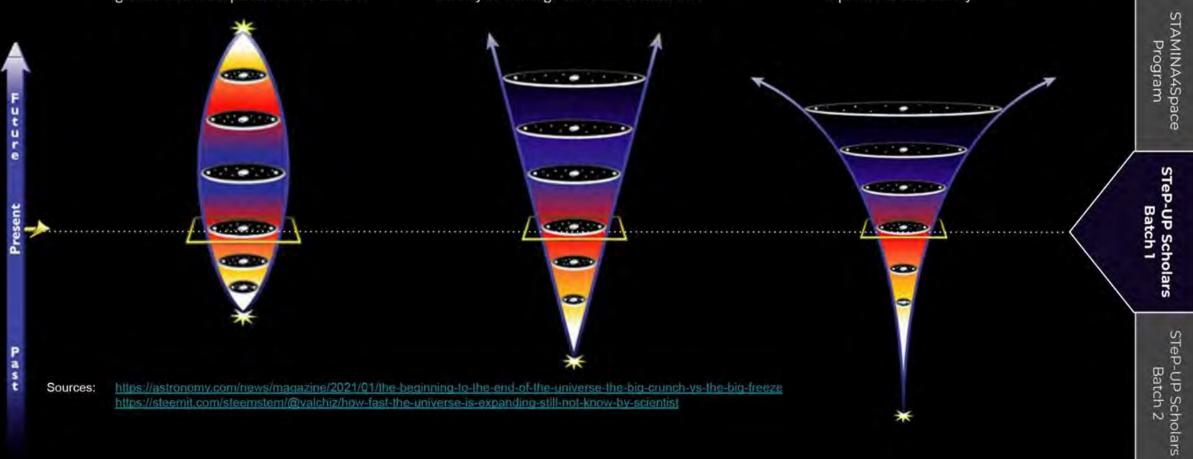
Universe will be compressed in an infinitely small point. This will happen if gravity will be much greater than the expansion of the universe

BIG FREEZE

All energy is uniformly distributed and the temperature throughout the entire universe will only be a smidge above the absolute zero

BIG RIP

Everything, even the tiniest of atom, will be torn apart and will occur if the expansion rate is pushed to near infinity.





Philippine Space Agency



STeP-UP Scholars Batch 2



PREPARED BY:

Khazmir Camille Valerie Macaraeg Layout Editor & Contributing Writer

Angela Clarisse Chua Graphic Artist & Contributing Writer

Gio Asher Tagabi Anna Ruth Alvarez Genesis Remocaldo Chandler Timm Doloriel Ronald Collamar Contributing Writers



Uplink Sensitivity Test Setup

UPLINK SENSITIVITY TEST

Uplink sensitivity tests for the COM Subsystem were conducted in the full anechoic chamber in UP EEEI. 10 uplink commands were sent by the GS PC and monitored if the satellite responds. Attenuators were added until the GS PC does not receive data from the satellite anymore. The uplink sensitivity is defined at 50% success rate.



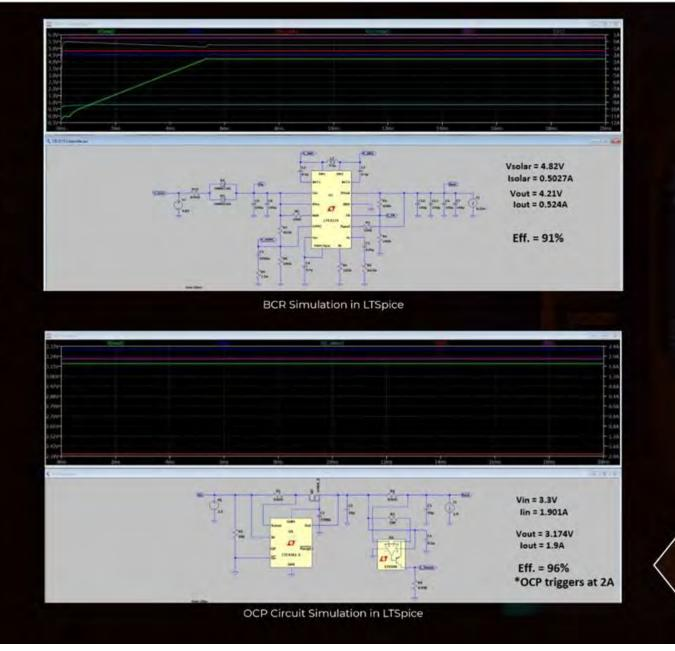
BIRDS Project Newsletter – No. 65

Page 103 of 146

Simulations for the EPS Section are ongoing, as part of its characterization and performance evaluation.

After the system-level evaluation of the BCR, it was found that there is a 3% deviation from the simulation. The BCR is evaluated at the maximum power point of the solar cells.







BIRDS Project Newsletter – No. 65

Page 104 of 146

Philippine Space Agency

STAMINA4Space

STeP-UP Scholars

Batch 1

STeP-UP Scholars Batch 2

Program



HAPPY BIRTHDAY Ronald!


The team wishes to greet this super dad who turned a year wiser last May 26. Happy, happy birthday, Ronald!





BIRDS Project Newsletter – No. 65

Page 105 of 146



The following sections are the BIRDS-5 articles for June 2021

(compiled by Fahd of Morocco)



BIRDS Project Newsletter – No. 65

Page 106 of 146

24. BIRDS-5: Report from the PINO team


BBM=Bread Board Model

PINO BBM test status



Ryota Onogi and PINO team 4 June 2021







BIRDS Project Newsletter – No. 65


Page 107 of 146

PINO development is going smoothly!!

We have finished the communication test.(OBC \leftrightarrow PINO)

- ► UART communication: OK!
- ➢ Read/Write/Erase the flash memory on the OBC via SPI: OK!

We started to develop the PINO software for EM.




	·••••••		Quick Access
Debug ⊠	P ₀ Br (x)= Va 6 ^o <i>Ex</i> ≥ IIII Expression > (^a Guc SeqReadBuff	Ke 2 XS 2	Value
nain.c 🗋 UartRecv.c 🔀 🖸 CmdProc.c 🔯 ReadStatusR 🎽 😁 🗖	✓ (uc_UartReadBuff	u8 [256]	0x40b8 <uc td="" uartreadbuf<=""></uc>
void UartRecv(void)	✓ [] [099]	u8 [100]	0x40b8 <uc td="" uartreadbuf<=""></uc>
	(x)= uc_UartReadBuff[0]	u8	72 'H'
u32 ui_Num = 0;	(x)= uc_UartReadBuff[1]	u8	101 'e'
u8 uc_Buff[4] = {0};	to- uc_UartReadBuff[2]	u8	108 'l'
	00 uc_UartReadBuff[3]	u8	108 'l'
/* 1Byte 読み出し */ ui Num = XUartLite Recv(&Gm XUart, &uc Buff[0], 1);	00= uc_UartReadBuff[4]	u8	111 'o'
ui_Num = XuartLite_Kecv(aom_Xuart, auc_Butt[0], I);	60= uc_UartReadBuff[5]	u8	44 ','
/* eの時は何もしない */	(v)= uc_UartReadBuff[6]	u8	32.11
if (ui Num == 0)	(x)= uc_UartReadBuff[7]	u8	80 'P'
((x)= uc_UartReadBuff[8]	u8	73 'l'
return;	(x)= uc_UartReadBuff[9]	u8	78 'N'
}	(x)= uc_UartReadBuff[10]	u8	79 'O'
10.1 0	(x)= uc_UartReadBuff[11]	u8	10 '¥n'
if(ui_Ptr >= 256)	(x)= uc_UartReadBuff[12]	u8	72 'H'
ui Ptr = 0:	(x)= uc_UartReadBuff[13]	u8	101 'e'
<pre>// memset(&uc_UartReadBuff[0], 0, sizeof(uc_UartReadBuff));</pre>	09= uc_UartReadBuff[14]	u8	108 'l'
}	00 uc_UartReadBuff[15]	u8	108 'l'
	(v)= uc_UartReadBuff[16]	u8	111 'o'
<pre>uc_UartReadBuff[ui_Ptr] = uc_Buff[0];</pre>	(x)= uc_UartReadBuff[17]	u8	44 1/
ui_Ptr++;	(x)= uc_UartReadBuff[18]	u8	32''
/* コマンドの間始を見つけた時 */	(⋈)= uc_UartReadBuff[19]	u8	80 'P'
if (Guc SyncDetect)	(x)= uc_UartReadBuff[20]	u8	73 'l'
{	(x)= uc_UartReadBuff[21]	u8	78 'N'
/* コマンド情報を格納 */	(x)= uc_UartReadBuff[22]	u8	79 'O'
<pre>Guc_UartRcvData[Gui_Index] = uc_Buff[0];</pre>	60= uc_UartReadBuff[23]	u8	10 '¥n'
++Gui_Index;	64. nc_oantreadbuil[54]	uo	/2 H
/* コマンドをサイズ(ご連した時 */ if(Gui Index >= CMD DATA_SIZE)	eived "Hell	u8	101 'e'




BIRDS Project Newsletter - No. 65

Page 108 of 146

About the API



By: Yukihisa Otani Jun/16 2021



What is API (Advance Publication Information)? Here, the ITU explains it. https://www.itu.int/en/ITU-R/space/Pages/API.aspx



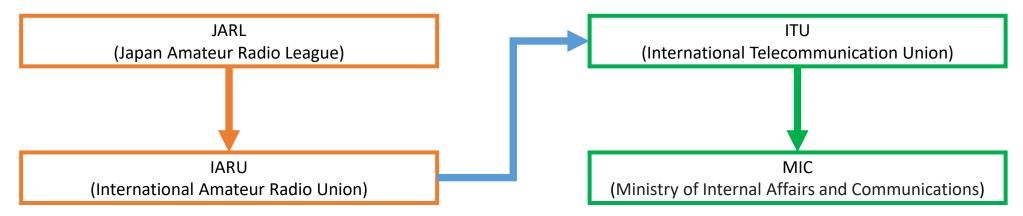
BIRDS Project Newsletter – No. 65

Page 109 of 146

Advanced Publication Information (API)

- API is the one document allowing to use the frequency for BIRDS satellites.
- API is submitted to the International Telecommunication Union (ITU)

via the Minister of Internal Affairs.



Pic1. The flow for frequency coordination



BIRDS Project Newsletter – No. 65

Page 110 of 146

How can we create the API?

- ITU provides some software to create the API.
 - GIMS-Graphical Interface Management System
 →To create the picture data attached on the API.
 - Space Capture →To make the API.
 - BR-SIS Validation BR Space Information System
 →To verification the API
 - 4. Space Pub-Space Publication System
 →To output the data we can read
- Anyone can get them at :

https://www.itu.int/ITU-R/go/space-software/en

ARE HERE HOME >	ITU-R > SOFTWARE	SHARE 🚯 🕲 🕼 🕻	
nna Patterns	Space networks and related software		
Capture			
SIS	Download All v9 software are now packaged in one global installation, available for download installer-v9.0.1.88.exe (Release notes)		
D .	All vy software are now packaged in one global installation, av	anable for download instanter-vs.0.1.85.8xe (Kelesse hotes)	
5.	AP7Capture - Capture system for AP7 Input parameters Software package which allows the capture and modification of	SpaceCom - Capture system for comments on Special Sections SpaceCom software package is a stand-alone application designed	
Exercises & Videos	data that is relevant to the AP7 Analysis	to assist administrations and the Bureau in the management of the comments on four types of Special Sections. CR/C, API/A, AP30-	
	BR-SIS - BR-Space Information System	30A Part A, AP30-30A/F/C	
eCap	All BR Soft applications will be rewritten in the BR Space Information System. The first BR application to be integrated in the	SpacePub – Space Publication	
eCom	BR-SIS, is SpaceQry	Software package for printing satellite networks / Earth stations from the SRS database.	
ePub	GIBC - Graphical Interface for Batch Calculations Software package which provides the user with the ability to carry		
-D-MA	out calculations on satellite networks which allow determining the	SpaceQry – Space Query and Extract System Software package which provides access to the	



Page 111 of 146

How can we create the API?

- There are instructions at the UNISEC Home Page.
- It is very clear and easy for us. (However, it is written in Japanese. If you need the help, I can help you !)

OME • UNISEC活動-	
刮波数 申	請
	衛星打上のための周波数申請に関する情報共有を行っています。講習会等も実施しています。 、事務局までお問い合わせください。
詳細については	
詳細については 145MHz帯を使	、事務局までお問い合わせください。

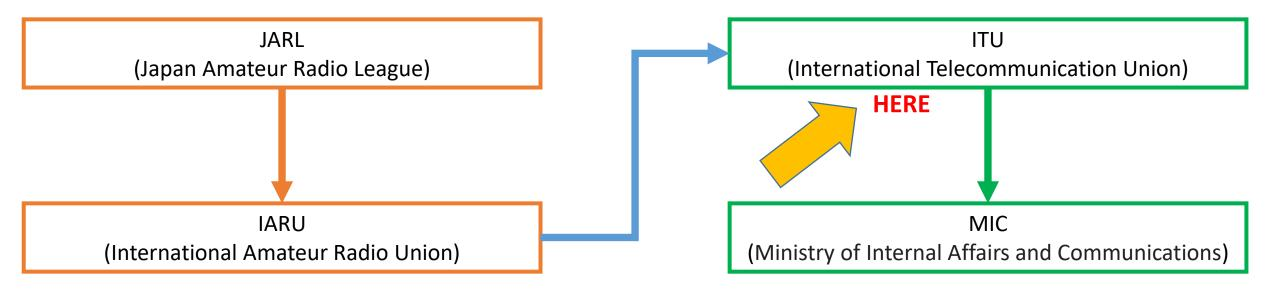


BIRDS Project Newsletter – No. 65

Page 112 of 146

At which phase is BIRDS-5 currently?

- We have received the IARU Coordinate letter.
- I am currently creating the API. (In the case of Japan, the experience plan documentation is needed.)



Pic4. The flow for frequency coordination

END OF UPDATE ABOUT BIRDS-5 API



BIRDS Project Newsletter – No. 65


Page 113 of 146

26. BIRDS-5: Report on 2U structure (the Japanese satellite)

2U STR reception



By : Takashi Oshiro 2021/June/9






BIRDS Project Newsletter – No. 65

Page 114 of 146

Manufacturing

- CubeSat is composed of many parts. There are mechanical parts (frames, screws, nuts, spacers, washers, part holders and so on...) and electrical parts (PCBs, cameras, transceivers etc.)
- Sometimes we buy these components, and some other times we ask a company or the university factory to manufacture them or other parts that we need.
- Ordered parts cannot be manufactured within 1~2 days usually. It takes around 1 month or more. Structure team has to plan and prevent with plenty of time.





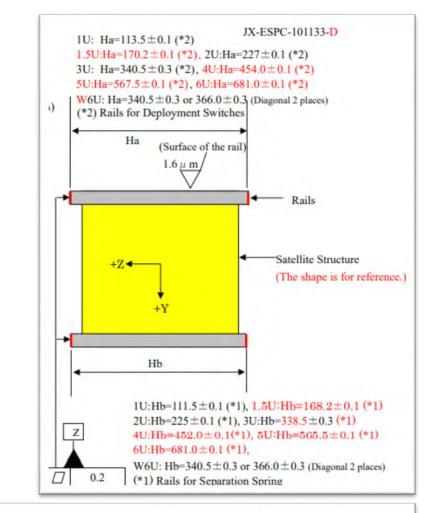
http://www.mech.kyutech.ac.jp/factory/index.html



Page 115 of 146

Manufacturing

- Structure team often make mechanical drawings of satellite parts even for other subsystems.
- Dimensional requirements must be managed and properly mentioned in the drawings.
- In the JAXA accommodation handbook, Dimensional requirements are reported.



(2) A 1U to 6U type satellite shall be 100+/-0.1 mm wide in X and Y per Figure 2.1.2-1.

(3) A 1U type satellite shall be 113.5+/-0.1 mm tall in Z per Figure 2.1.2-1.

(3) The rails shall have a minimum width of 8.5 mm.

Source : JEM Payload Accommodation Handbook from JAXA



Ordering the 2U structure

 For EM structure, we ask a manufacturing company to make it because good precision is required. The ordering schedule for the 2U structure is shown below:

Date	Process
4/6 ~ 4/19	Drawing check by professor and modification
4/20	Sending drawings to the manufacturer
4/20 ~ 5/27	Drawing check and manufacturing
5/28	Sending mechanical fasteners to the manufacturer
5/28 ~ 5/31	Assembly check
6/1	Satellite hand over



BIRDS Project Newsletter – No. 65

Page 117 of 146

2U structure reception

• After we receive the structure, we conduct a dimension measurement test.



END OF THIS SECTION

• We will do the integration test with electronic parts, then check the functionality. After that we can proceed to conduct environmental testing...



BIRDS Project Newsletter – No. 65


Page 118 of 146

27. BIRDS-5: Deployment switch screening

Deployment Switch Screening



By : Derrick TEBUSWEKE Date: 16th June, 2021





BIRDS Project Newsletter – No. 65

Page 119 of 146

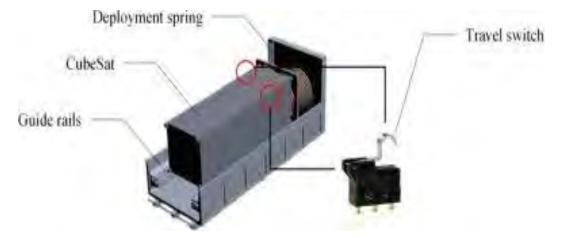
BIRDS5 Deployment Switches

Deployment switches. These ensure that all CubeSats are inactive during **launch** and pre**launch** activities.


These isolate power supply lines and Ground before deployment, and switch them ON after deployment, by enabling connected MOSFET Switches.

BIRDS5 Satellites shall have 3 mechanical deployment switches.





End-Rail Switch © google JPOD Cubesat Deployer aboard ISS © sciencedirect.com




Cubesats Deployment from ISS © JAXA/NASA



BIRDS Project Newsletter – No. 65

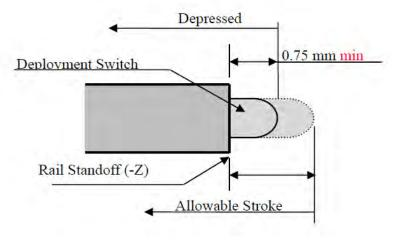
Page 120 of 146

JAXA Requirement on Deployment Switches



Stroke Screening Test;

Objective: To prove that the Maximum Allowable Stroke of Deployment Switches is not less than 0.75mm






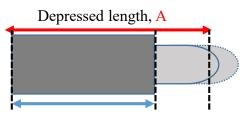
BIRDS Project Newsletter – No. 65

Page 121 of 146

Stroke Screening Test

Approach: To measure the Depressed length with a Vernier Caliper and check status of switch (ON/0FF) with a multimeter.





Casing length, B

Maximum Allowable Stroke = A - B

Use the vernier caliper to push switch until it opens the circuit



BIRDS Project Newsletter – No. 65





Stroke Screening Test Results:

All the 10 screened switches passed the Stroke Test.

Switch #		Depressed Length <mark>A</mark> (mm)		Maximum Allowable Stroke (<mark>A</mark> - B) ≥ 0.75mm	Status
1	0	7.6	5.7	1.9	Passed
2	0	7.7	5.7	2	Passed
3	0	7.7	5.7	2	Passed
4	0	7.7	5.7	2	Passed
5	0	7.7	5.7	2	Passed
6	0	7.7	5.7	2	Passed



Spring Force Test

Requirement: The total spring force of the separation spring and deployment switches shall be between 1.08 to 5.3N

© JAXA





Calculation of spring force from weight measurements: 1 gf = 0.00980665 N g = 9.81ms⁻² $F = weight \times 0.00980665$ N

Switch	Depression force	Return force	Resistance
	[gf]	[gf]	32
1	36.3	15.81	0
2	35.50	20.08	0
3	35	18.16	0
4	32.5	15.87	0
5	32.4	21.52	0
6	30.5	9.15	0



Page 124 of 146

Spring Force Test Results

Results: JAXA Requirements state that total Return Force of all spring switches should be between 1.08N to 5.3N range. But The Springe Plunger Force is 0.6N. Hence The Real Total Return Force of the three switches minus the springe plunger is 0.48N, meaning each switch should have a Return Force of 0.16N and above.

Way Forward:

We shall continue screening more switches until we achieve the JAXA requirement.

Switch	Depression force(N)	Return force (N)	Resistance Ohms	Status
1	0.35	0.15	0	Failed
2	0.34	0.19	0	Passed
3	0.35	0.17	0	Passed
4	0.31	0.15	0	Failed
5	0.31	0.21	0	Passed
6	0.29	0.09	0	Failed

BERDS


END

28. BIRDS-5: Official jackets of the project

Jackets are up ! everyone can order !



By : Fukudome Shoma 2021/06/04





BIRDS Project Newsletter – No. 65

Page 126 of 146

ABOUT TEAM JACKETS

- **BIRDS-5** team consists of students from five countries:
 - Japan
 - Uganda
 - Zimbabwe
 - Morocco
- Trinidad and Tobago

BIRDS-5 team have ordered our team jacket with each national flag on the left sleeve.

About 30 people have already bought team jackets for BIRDS-5 !!!





Page 127 of 146

BIRDS-5 TEAM JACKET DESIGN





BIRDS Project Newsletter – No. 65

Page 128 of 146

29. BIRDS-5: Lecture about Morocco (by Fahd)

Know About Morocco!



By : Fahd MOUMNI 17 June 2021






BIRDS Project Newsletter – No. 65

Page 129 of 146

Announcement !!

- On the 3rd of July, I will be introducing Morocco, in English, at the Kitakyushu International Association.
- It will be a Saturday, between 14:00 to 15:30
- I will share all what I want you to know about my country so be fast in getting the tickets !!
- The price is 500 yen, the maximum number of people allowed is 20.
- The Kitakyushu International Association can be found in the COMCITY Building stopping at Kurosaki train station.

https://www.kitaq-koryu.jp/en/topics/event/an-introduction-tomorocco-registrations-open.html



Speaker: Mr. Fand Moumni * 77-7 + 4 Δ = B Date & Time: 2021 * 7* 3 14:00 ~ 15:30

人 北九州国際交流協会 ➡ 北九州市八幡西区黒崎3-15-3 ComCity 3階

Place: Kitakyushu International Association Registration ◆ Enguiries 北九州国際交流協会

6月5日(土)から… 定員20名(先着順)参加費:一般

事前申し込み必要 ◇ 電話・メールで下記の情報を教えてください。

※新型コロナウイルスの感染状況によっては、オンラインに切り替わることがあります。 ご了承ください

イベント名、氏名(フリガナ)、お住まいの区、賛助会員又は一般、電話番号

TEL: 093-643-6464 Email: cir@kitag-koryu.jp



BERDS

BIRDS Project Newsletter – No. 65

Page 130 of 146


替助会員:300円

500円

Eid Mubarak from Japan !



By : Fahd MOUMNI 17 June 2021





BIRDS Project Newsletter – No. 65

Page 131 of 146

The context

- From mid-April to mid-May, we observed the month of Ramadan.
- During Ramadan we fast from sunrise to sunset and try to become the best versions of ourselves in many ways.
- At the end of the month we celebrate the Eid (12 May this year).
- In Morocco, we like to wear our traditional attires...so that was a good opportunity to share my culture with the BIRDS-5 members but also other Kyutech students and sensei's !



Our calendar is a lunar calendar and each month is observed according to the moon sight

Source :

https://www.aljazeera.com/news/2021/4/6/when-isramadan-2021



BIRDS Project Newsletter – No. 65

Pictures !!!

- We start the Eid with a very sweet breakfast, some tea, coffee also, dates, pastery etc...and always with family around or friends (with social distance of course !)
- The rest of the day is quite free, but we usually use it to visit family.



Tables are more filled than that...but this is quite a lot for a student budget !

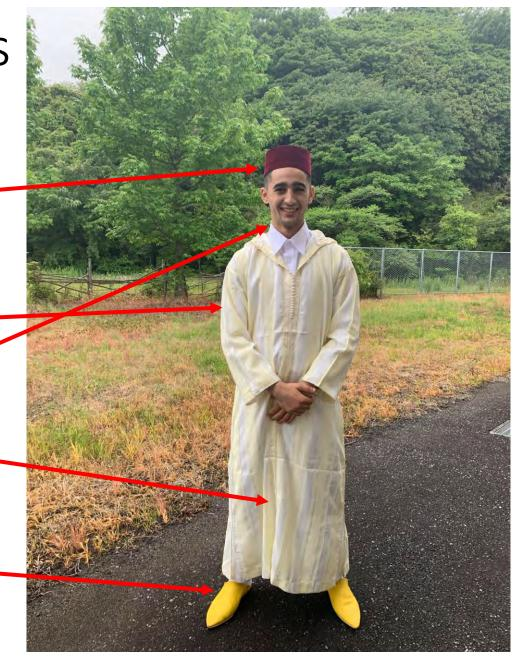


Oriental sweets



Moroccan Traditional Clothes

- Then talking about Moroccan traditional clothes :
- 1. On the head : the Moroccan "Tarboush" or the "Fez" (same name as the city of Morocco)
- As a unified robe (yellow) : The Djellaba. Many djellabas can be found but the model and the color you see is for special occasions (ambassadors wear it on diplomatic events !!!)
- Inside the djellaba : A typical white shirt or "Kamija" and a 'saggy pants' called "Seroual Kandresa" (not visible on the picture). The white being a symbol of purity.
- 4. The shoes (not sleepers !!): The famous "baboush" or "belgha". The yellow one is the most classical, reminding the color of the sun and made in the most traditional city of Morocco, the city of Fez !





Page 134 of 146

More Pictures !!!

 The good thing with Kyutech is that the campus is so beautiful, you can find many nice backgrounds to take special pictures...but it's up to you to find a good photographer !!!





BIRDS Project Newsletter – No. 65

Page 135 of 146

More Pictures !

With Ramson, BIRDS-5 COMMS team

leader, in front of the SVBL (Satellite Venture Business Laboratory)



In front of the old exposed machines in the Campus

With Victor, BIRDS-5 Project Manager

At the Campus Main Gate



BIRDS Project Newsletter – No. 65

END OF THIS SECTION Page 136 of 146

The FSSC (Foreign Students Sports Circle)



By : Fahd MOUMNI 17 June 2021





BIRDS Project Newsletter – No. 65

Page 137 of 146

Who we are ?

- The FSSC is the official group gathering the foreign students of Kyutech for the extracurricular sporting activities.
- As the Department of Space Engineering hosts most of the foreign students, the main members of the club are coming from it.
- The group has always been composed exclusively by foreign students BUT since 2021 we are inviting Japanese students, therefore, <u>ANYONE</u>, to be part of our activities !!
- Our LINE Group has now reached 45 people !!!



An early picture of the group at the Hiagari football pitch



Page 138 of 146

What we do

- We have the right to practice all sports we want within the university as long as we are coordinating our schedule with the Student Section and other circles.
- We mostly play football (futsal if it is indoor), but we have partnered with the Basketball group "Kenichi FadeAways" (with only Japanese members and who were very welcoming) to fulfill the need of our basketball players !
- Out of a pandemic we also have access to the training room for whoever likes to lift some weights and train his muscles to get that summer body !



With the Kenichi FadeAways



Why we do it ?

- Sports are essential in everyday life to keep our sane spirit in a sane body.
- But Sports can also be used for so many other purposes : One of them is to promote the communication between locals and foreigners. Many Japanese people are now happy to have foreign friends and international students are happy to get Japanese friends while having fun.
- Usually the opportunity does not present itself because of the language barrier, but creating this chance lets no excuse to whoever wants to enhance his language skills or know more about the other.
- The main objective of the FSSC is to HAVE FUN ! Thanks to that, everybody is able to MAKE FRIENDS !
- After the pandemic, the group plans to have some outings to reinforce the (already) strong links between members



FSSC is just about Having FUN !



Page 140 of 146

How we do it ?

- First, the leader, I, have to make the reservations one week before the beginning of the new month.
- Slots are allocated with priority given to the clubs with more "higher athletic level purposes".
- Members are asked each week if they are attending or not to see if the session is kept or canceled.
- As we are holding the session, and during the pandemic, all members are exhorted to send a picture of their thermometer with their body temperature, a screenshot of their COVID tracking app called COCOA, and bring a mask and indoor shoes.
- After each session, all members help in cleaning and re-ordering the materials used for the activity.



The group is so diverse and we like that !



Page 141 of 146

When and where ?

• At the main gymnasium of our university, every Sunday from 19:00 to 21:00 !





Be the master of the futsal court !




Not smiling after a session is impossible !

BIRDS Project Newsletter – No. 65

Page 142 of 146

When and where (2) ?

• The gymnasium is quite big !!









BIRDS Project Newsletter – No. 65

Page 143 of 146

How to join us ?

- Through Instagram : <u>https://www.instagram.com/kyutech_fssc/</u>
- Through LINE :



- Through e-mail : <u>moumni.fahd655@mail.kyutech.jp</u>
- Or by asking the Student Section of Kyutech !
- If you are not sure about how it can be, watch this video (in Japanese)!! : <u>https://www.youtube.com/watch?v=fzAvK4uYl_l</u>

END OF THIS SECTION



Page 144 of 146

End of BIRDS-5 reports for this month.

Thanks to Fahd for the compilation work. We are searching for his replacement as he graduates at the end of this summer. He will be missed a lot. Fahd: Thanks for handling the BIRDS-5 articles since last summer.





End of this BIRDS Project Newsletter

(ISSN 2433-8818) Issue Number Sixty-Five

This newsletter is archived at the BIRDS Project website: <u>http://birds1.birds-project.com/newsletter.html</u>

You may freely use any material from this newsletter so long as you give proper source credit ("BIRDS Project Newsletter", Issue No., and pertinent page numbers). When a new issue is entered in to the archive, an email message is sent out over a mailing list maintained by the Editor (G. Maeda, Kyutech). If you wish to be on this mailing list, or know persons who might be interested in getting notification of issue releases, please let me know.

This newsletter is issued once per month. The main purpose of it is to keep BIRDS stakeholders (the owners of the satellites) informed of project developments.



BIRDS Project Newsletter – No. 65

Page 146 of 146